

# INSTALLATION AND OPERATING INSTRUCTIONS

# **Overhead Warmers**

Models: FD, FDD, FDL & FDDL

Intended for other than household use. Unit must be kept clear of combustibles at all times.





**WARNING:** California Residents Only. This product can expose you to chemicals including chromium which is known to the State of California to cause cancer and birth defects or other reproductive harm. For more information go to www.P65Warnings.ca.gov.



**WARNING:** For your safety do not store or use gasoline or other flammable vapors or liquids in the vicinity of this or any other appliance. Keep the area free and clear of combustibles. (See ANZI Z83.14B, 1991)





**WARNING:** Improper installation, operation, service or maintenance can cause property damage, injury or death. Read and understand these instructions thoroughly before positioning, installing, maintaining or servicing this equipment.



Initial heating of appliance may generate smoke or fumes and must be done in a well ventilated area. Overexposure to smoke or fumes may cause nausea or dizziness.

APW Wyott® cooking equipment has been engineered to provide you with year-round dependable service when used according to the instructions in this manual and standard commercial kitchen practices.







P/N 70400000 09/18

# APW Wyott Food Service Equipment Company

1307 N. Watters Road, Suite 180 • Allen, TX 75013

APW Wyott Food Service Equipment Company is a wholly owned subsidiary of Standex International Corporation.

### **TABLE OF CONTENTS**

SECTION	ITEM PAGE	SECTION	ITEM	PAGE
1	Owner's Information 2	6	Troubleshooting	6
	General Information2	7	Wiring Diagrams	6
	Installation Instructions 2		FD Wiring Diagrams	6
	General Operation Instructions 4		FDL Wiring Diagrams	7
	Warranty Information4		FDD Wiring Diagrams	8
2	Important Safety Information 4		FDDL Wiring Diagrams	9
3	Specifications 4	8	Parts Lists	10
	Electrical 4		FD Replacement Parts	10
	Dimensions		FDL Replacement Parts	13
4	Operation		FDD or FDDL Replacement Parts	16
	Operating Instructions5	9	Warranty	20
5	Cleaning5			
	General Cleaning Instructions5			

### 1. OWNERS INFORMATION

### **General Information:**

- 1. Always clean equipment thoroughly before first use. (See general cleaning instructions).
- 2. Check rating label for your model designation and electrical rating.
- 3. For best results, use stainless steel countertops.
- 4. All dimensions in parenthesis in centimeters unless noted.
- 5. APW Wyott® Overhead Food warmers are constructed from high quality stainless steel and available in lengths from 18" to 72". Utilizing a metal sheath-heating element with a specially designed reflector, these units give uniform heat over the entire holding surface.
- 6. In Europe, contact an APW Wyott authorized service agency for replacement light bulbs.

# **Installation Instructions:**

- A. Always clean equipment thoroughly before first use (See cleaning instructions).
- B. Provide the following clearances around food warmer:

Do not install closer than:

- A = Minimum clearance (in inches) to Bottom Surface of unit from Tabletop
- B = Minimum clearance (in inches) to Back of unit
- C = Minimum clearance (in inches) to Sides of unit.

	Clearances For Overheads						
		High Wattage		Low Wattage			
FDD/FDDL-18	28	12	2	24	12	2	
FDD/FDDL-24	28	12	2	24	12	2	
FDD/FDDL-30	28	12	2	24	12	2	
FDD/FDDL-36	28	12	2	24	12	2	
FDD/FDDL-42	28	12	2	24	12	2	
FDD/FDDL-48	28	12	2	24	12	2	

FDD/FDDL-54	28	12	2	24	12	2
FDD/FDDL-60	28	12	2	24	12	2
FDD/FDDL-66	28	12	2	24	12	2
FDD/FDDL-72	28	12	2	24	12	2
FD/FDL-18	16	2	2	16	2	2
FD/FDL-24	16	2	2	16	2	2
FD/FDL-30	16	2	2	16	2	2
FD/FDL-36	16	2	2	16	2	2
FD/FDL-42	16	2	2	16	2	2
FD/FDL-48	16	2	2	16	2	2
FD/FDL-54	16	2	2	16	2	2
FD/FDL-60	16	2	2	16	2	2
FD/FDL-66	16	2	2	16	2	2
FD/FDL-72	16	2	2	16	2	2

- C. Consult foodwarmer rating label for model designation and correct operating voltage and amperage.
- D. Ceiling mounting brackets are provided with each foodwarmer for chain or shelf mounting. Remove brackets form packaging and screws from ends of foodwarmer to attach brackets. Use four #10 screws or studs with locknuts for shelf mounting. For chain mounting, use #14 jack chain and "S" hooks.
- E. Remote switches are recommended. Longer switch life will result from cooler switch mounting locations. Optional stainless steel remote toggle and infinite switch box kits are available. Installation of remote switch box by service personnel requires 7/8" conduit, 1/4" push-on terminals, and no. 14 AWG copper wire suitable for at least 90°C. Mount remote box to flat surface with two #10 screws or studs with locknuts. All wires marked as shown on wiring diagram.
- F. Optional tubular stands are available for permanently mounting foodwarmers to non-combustible countertops.
- G. Optional portable legs are available for foodwarmers for use over non-combustible countertops.
- H. Installation of cord sets by service personnel should utilize the strain relief, grounding stud, and porcelain wire nuts provided with foodwarmers.
- I. If unit is supplied with a power cord, the appliance must be positioned so that the plug is accessible.



**NOTE:** to avoid burning or charring of materials in the surface below the foodwarmer use only above an all-metal structure such as a table or countertop. See minimum clearance chart above.



Remote switches are recommended for under shelf mounting. Longer switch life will result from cooler switch mounting locations.

# **General Operation Instructions:**

- 1. All foodservice equipment should be operated by trained personnel.
- 2. Do not allow your customers to come in contact with any surface labeled "CAUTION HOT".
- 3. Never hold food below 150°F (66°C).

# **Warranty Information:**

Reliability Backed By APW Wyott's Warranty:

All APW Wyott® Overhead Warmers are backed by a one year parts and labor warranty, including On-Site Service calls within 50 miles of authorized service technicians.

## **Service Information:**

Service Hotline (800) 733-2203

### 2. SAFETY INFORMATION

APW Wyott Overhead Warmers are designed, built and sold for commercial use and should be operated by trained personnel only. Clearly post all CAUTIONS, WARNINGS and OPERATING INSTRUCTIONS near each unit to insure proper operation and to reduce the chance of personal injury and/or equipment damage.

Always disconnect power before servicing the Overhead Warmer. Surfaces will remain hot after power has been turned off. Allow unit to cool before cleaning or servicing. Never clean the Overhead Warmer by immersing it in water. The Overhead Warmer is not protected against water jets; DO NOT CLEAN OVERHEAD WARMER WITH A WATER JET. Always clean equipment before first use.

# 3. SPECIFICATIONS

### **Electrical:**

- A. Single-phase operation at 120, 208, 230, and 240 volts. (See label on each unit).
- B. Field-wired units provided with 7/8" conduit hole, 6" long leads, and porcelain wire nuts. For supply connections, use minimum no. 14AWGcopper wires suitable for at least 90°C.
- C. U.S. cord-connected units provided with following plug configuration:
  - 1. 120 volt up to 1440 watts = NEMA5-15P; 120 volt up to 1920 watts = NEMA5-20P
  - 2. 208 volt up to 2496 watts = NEMA6-15P; 208 volt up to 3328 watts = NEMA6-20P
  - 3. 240 volt up to 2880 watts = NEMA6-15P; 240 volt up to 3840 watts = NEMA6-20P
- D. European cord-connected units provided with following plug configuration:
  - 1. Continental Europe 230 volt up to 3600 watts = Schuko CEE7/7
  - 2. UK 230 volt up to 2930 watts =Bs1363

If the supply cord is damaged, an authorized service agent or a similarly qualified person must replace it to avoid a hazard or voiding the warranty.

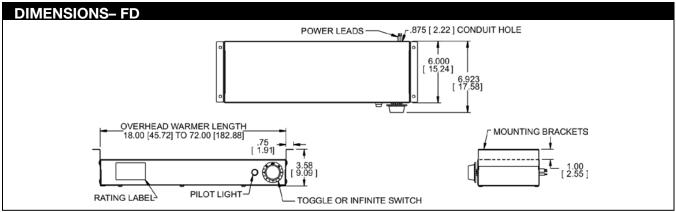
**WARNING:** Electrical shock hazard. Failure to follow the instructions in this manual could result in serious injury or death.

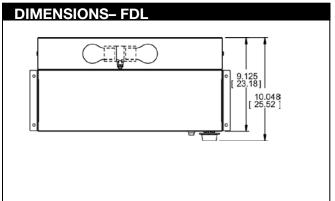


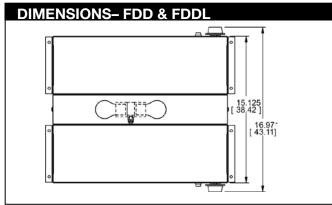
- Electrical Ground is required on this appliance.
- Do not modify the power supply cord plug. If it does not fit into the outlet, have the proper outlet installed by a qualified electrician
- Do not use an extension cord with this appliance.
- Check with a qualified electrician if you are unsure as to whether the appliance is properly grounded.

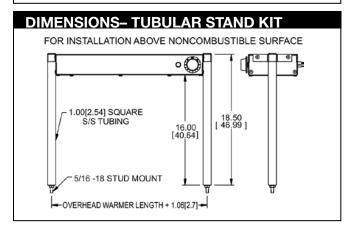


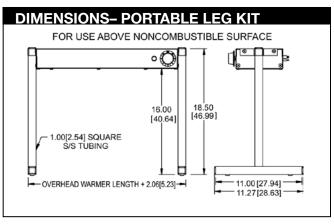
# **Overall Dimensions:**











# 4. OPERATION

- A. All foodservice equipment should be operated by trained personnel.
- B. Do not allow your customers to come in contact with any surface labeled "CAUTION HOT".
- C. Switch on unit. Place precooked product under heat source. Maximum heat coverage equivalent to unit length.
- D. Never hold food below 150°F.

### 5. CLEANING

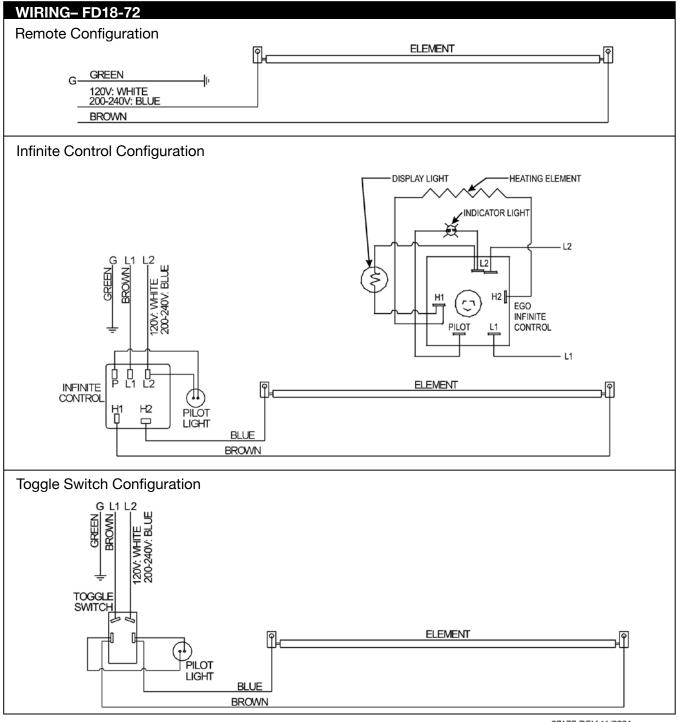
- A. Never clean any electrical unit by immersing it in water.
- B. Never clean any electrical unit using water jets.
- C. Disconnect power before cleaning or servicing units.
- D. Clean unit daily. Use warm, soapy water. Mild cleansers and non-abrasive pads may be used to remove baked-on food.

## 6. TROUBLESHOOTING

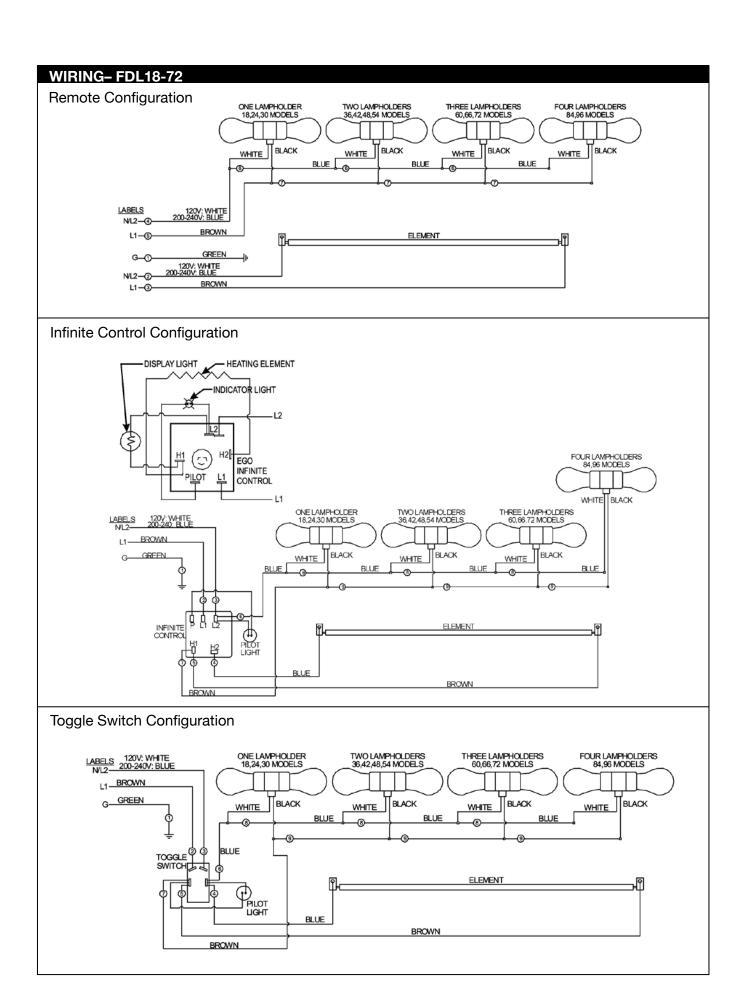
# A. Always ask and check:

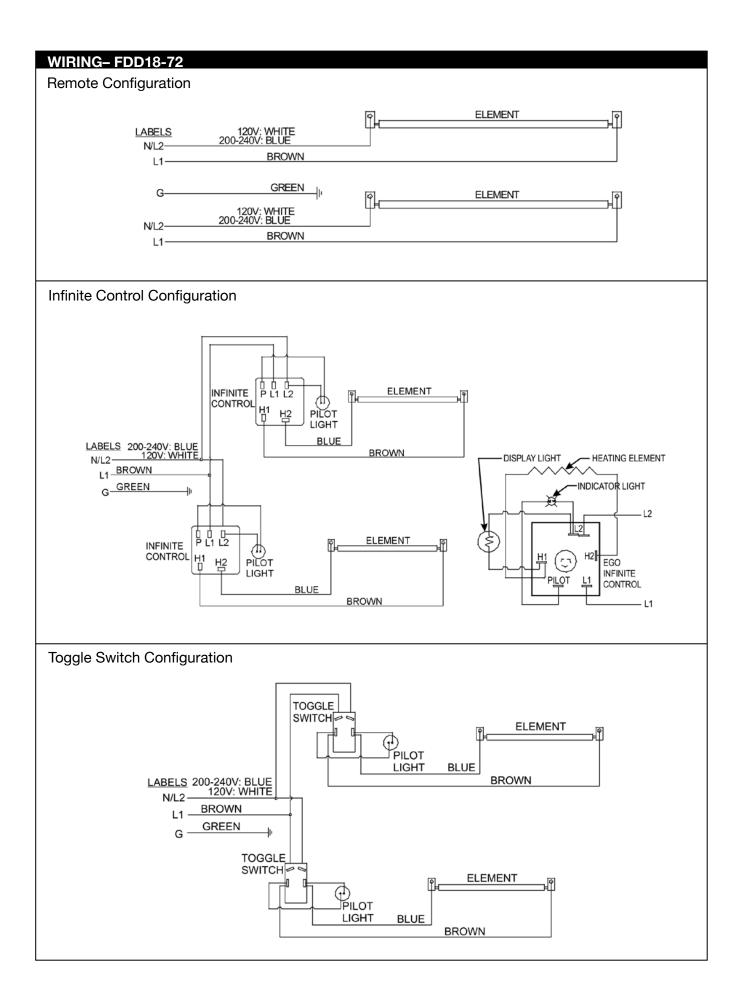
- 1. Is the unit connected to a live power source?
- 2. Check the circuit breaker.
- 3. Is the power switch on and pilot light illuminating?
- 4. Check the rating label. Is the unit operating on proper voltage?
- B. If the above checks out, and problems still exist, call an APW Wyott authorized service agency.
- C. All service should be performed by an APW Wyott authorized service agency.

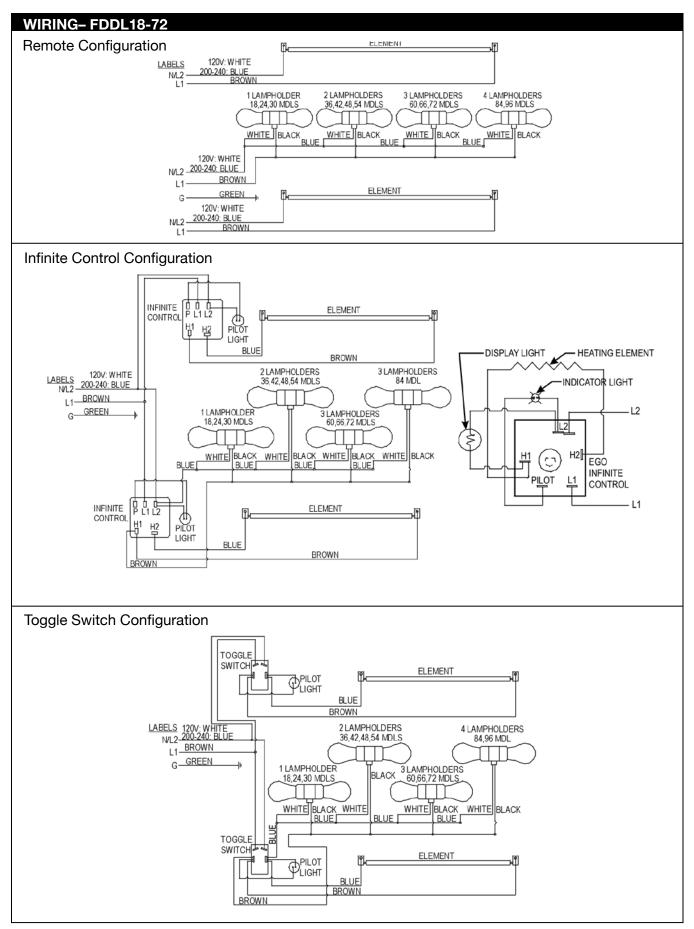
# 7. WIRING DIAGRAMS



67177 REV-11/2001







8. PARTS LISTS

Model "FD" Overhead Warmers Replacement Parts Catalog FD Followed By 18, 24, 30, 36, 42, 48, 54, 60, 66, or 72

	V-11-	1	1	Model	Volts	High Wattage	Low Wattage
Model	Volts	High Wattage	Low Wattage			<del>\</del>	
FD18	120	400	250	FD54	120	1425	925
	208	400	250		208	1425	925
	230	368	294		230	1309	850
	240	400	320		240	1425	925
FD24	120	575	350	FD60	120	1600	1050
	208	575	350		208	1610	1050
	230	529	322		230	1479	965
	240	575	350		240	1610	1050
FD30	120	760	450	FD66	208	1800	1160
	208	760	450		230	1654	1066
	230	698	414		240	1800	1160
	240	760	450	FD72	208	1980	1275
FD36	120	920	575		230	1819	1171
	208	920	575		240	1980	1275
	230	845	529				
	240	920	575				
FD42	120	1100	675				
	208	1100	675				
			i				

For complete style and option designation:

FD48

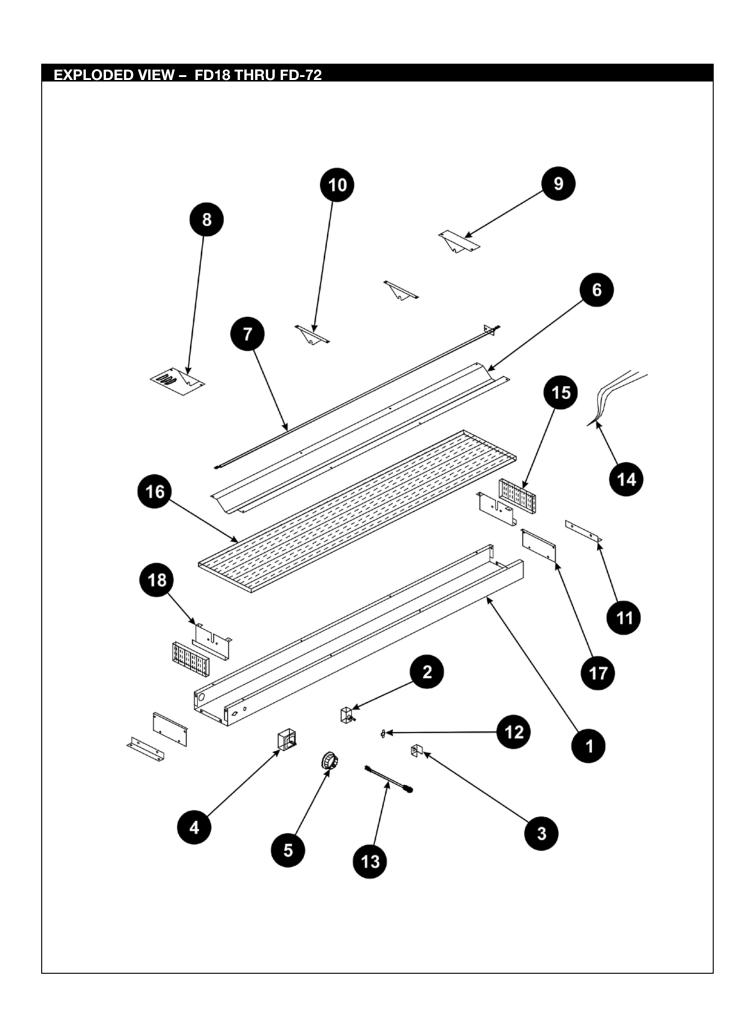
Add one suffix from each following categories after the model and length

Wattage Voltage Switch

H=High Wattage 1=120V I=Infinite Control L=Low Wattage 2=208V T=Toggle Switch

3=240V R=Remote Control/Switch

**Example:** A warmer, 48" long, high wattage, 208v, with infinite control = OH48H2I



	FD18 Thru 72 Overhead Warmers						
Item	Part NO.	Description	Item	Part NO.	Description		
1	76835	HOUSING FD18	Ì	75859	ELEMENT FD42 240V 675W		
	76836	HOUSING FD24		75806	ELEMENT FD48 120V 1265W		
	76837	HOUSING FD30		75807	ELEMENT FD48 208V 1265W		
	76838	HOUSING FD36		75808	ELEMENT FD48 240V 1265W		
	76839	HOUSING FD42		75860	ELEMENT FD48 120V 800W		
	76840	HOUSING FD48		75861	ELEMENT FD48 208V 800W		
	76841	HOUSING FD54		75862	ELEMENT FD48 240V 800W		
	76842	HOUSING FD60		75823	ELEMENT FD54 120V 1425W		
	76843	HOUSING FD66		75824	ELEMENT FD54 208V 1425W		
	76844	HOUSING FD72		75825	ELEMENT FD54 240V 1425W		
				75863	ELEMENT FD54 120V 925W		
			<u> </u>	75864	ELEMENT FD54 208V 925W		
2	67005	TOGGLE SWITCH	<u> </u>	75865	ELEMENT FD54 240V 925W		
3	76100	SWITCH GUARD	<u> </u>	75817	ELEMENT FD60 120V 1600W		
4	55564-EG0	INFINITE CONTROL 120V	<u> </u>	75809	ELEMENT FD60 208V 1610W		
	87054-EG0	INFINITE CONTROL 208V	<u> </u>	75810	ELEMENT FD60 240V 1610W		
	87053-EG0	INFINITE CONTROL 240V	<u> </u>	75866	ELEMENT FD60 120V 1050W		
5	55825	KNOB	<u> </u>	75867	ELEMENT FD60 208V 1050W		
6	76805	REFLECTOR FD18	<u> </u>	75868	ELEMENT FD60 240V 1050W		
	76806	REFLECTOR FD24	<u> </u>	75826	ELEMENT FD66 208V 1800W		
	76807	REFLECTOR FD30	<u> </u>	75827	ELEMENT FD66 240V 1800W		
	76808	REFLECTOR FD36	<u> </u>	75869	ELEMENT FD66 208V 1160W		
	76809	REFLECTOR FD42	<u> </u>	75870	ELEMENT FD66 240V 1160W		
	76810	REFLECTOR FD48	_	75811	ELEMENT FD72 208V 1980W		
	76811	REFLECTOR FD54	<u> </u>	75812	ELEMENT FD72 240V 1980W		
	76812	REFLECTOR FD60	<u> </u>	75871	ELEMENT FD72 208V 1275W		
	76813	REFLECTOR FD66	<u> </u>	75872	ELEMENT FD72 240V 1275W		
	76814	REFLECTOR FD72	1				
7	75801	ELEMENT FD18 120V 400W					
	75833	ELEMENT FD18 208V 400W	8	76801	COVER LARGE RH		
	75830	ELEMENT FD18 240V 400W	9	76802	COVER SMALL		
	75851	ELEMENT FD18 120V 250W	10	76106	ELEMENT GUARD		
	75873	ELEMENT FD18 208V 250W	11	76955	MOUNTING BRACKET		
	75874	ELEMENT FD18 240V 320W	12	67003	ON-OFF PLATE		
	75461	ELEMENT FD24 120V 575W	13	56530	PILOT LIGHT		
	75813	ELEMENT FD24 208V 575W	14	70100	WIRE SET: SPECIFY MODEL NO.		
	75814	ELEMENT FD24 240V 575W	15 16	76189	INSULATION FD18 THRU FD72		
	75852	ELEMENT FD24 120V 350W	10	76190	INSULATION FD18		
	75875 75876	ELEMENT FD24 208V 350W ELEMENT FD24 240V 350W	-	76191 76192	INSULATION FD24 INSULATION FD30		
	75802		-	76192	INSULATION FD30		
	75820	ELEMENT FD30 120V 760W ELEMENT FD30 208V 760W	1	76194	INSULATION FD36		
		ELEMENT FD30 200V 760W ELEMENT FD30 240V 760W	1				
	75831 75853	ELEMENT FD30 240V 760W ELEMENT FD30 120V 450W	1	76195 76196	INSULATION FD48 INSULATION FD54		
	75877	ELEMENT FD30 120V 450W	1	76197	INSULATION FD54		
	75878	ELEMENT FD30 240V 450W	-	76198	INSULATION FD60		
	75803	ELEMENT FD36 240V 450W	1	76199	INSULATION FD72		
	75804	ELEMENT FD36 208V 920W	17	76803	END PLATE		
	75805	ELEMENT FD36 240V 920W	18	76804	ELEMENT SUPPORT		
	75854	ELEMENT FD36 120V 575W	10	1 10004	LLLIVILIVI OUFFURI		
	75855	ELEMENT FD36 208V 575W		.Do	rts Not Shown		
	75856	ELEMENT FD36 240V 575W		58004	SELF RETAINING FASTENER		
	75819	ELEMENT FD30 240V 375W ELEMENT FD42 120V 1100W	1	89087	8-32 X 3/16 MACHINE SCREW		
	75821	ELEMENT FD42 208V 1100W	1	88993	10-32 X 3/16 MACHINE SCREW		
	75822	ELEMENT FD42 240V 1100W	1	88909	8-18 X 3/8 SHEET METAL (AB)		
	75857	ELEMENT FD42 120V 675W	1	89059	#10 EXTERNAL LOCKWASHER		
	75858	ELEMENT FD42 208V 675W	1	88961	10-24 HEX NUT GREEN-GROUND		
	1 0000	ELEIVIEINI FD4Z ZUOV 0/ OW		00901	I 10-24 HEA NUT UNEEN-UNUUND		

Model "FDL" Overhead Warmers Replacement Parts Catalog FDL Followed By 18, 24, 30, 36, 42, 48, 54, 60, 66, or 72

Model	Volts	High Wattage	Low Wattage	Model	Volts	High Wattage	Low Wattage
FDL18	120	480	330	FDL54	120	1585	1085
	208	462	312		208	1549	1049
	230	441	368	-	230	1456	997
	240	480	400		240	1585	1085
FDL24	120	655	430	FDL60	120	1840	1290
	208	637	412		208	1796	1236
	230	602	395		230	1700	1185
	240	655	430		240	1850	1290
FDL30	120	840	530	FDL66	208	1986	1346
	208	822	512		230	1874	1286
	230	772	487		240	2040	1400
	240	840	530	FDL72	208	2166	1461
FDL36	120	1080	735		230	2039	1392
	208	1044	699		240	2220	1515
	230	992	676				
	240	1080	735				
FDL42	120	1260	835				
	208	1224	799				
	230	1158	767				
	240	1260	835				
FDL48	120	1425	960				
	208	1389	924				
	230	1309	882				
	240	1425	960				

For complete style and option designation:

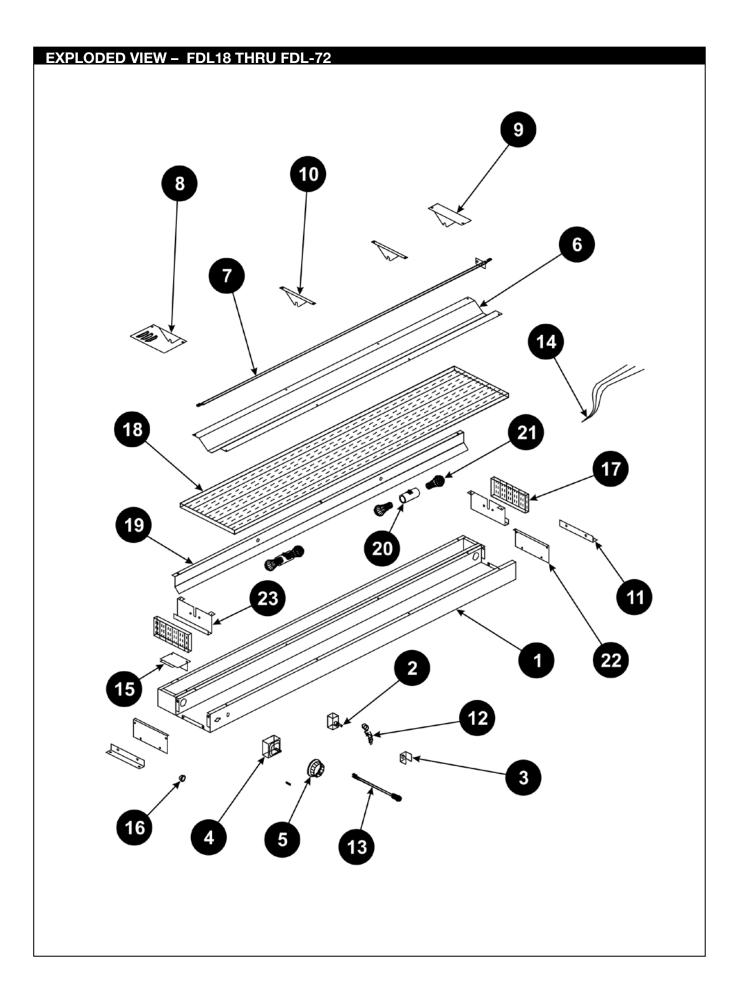
Add one suffix from each following categories after the model and length

Wattage Voltage Switch

H=High Wattage 1=120V I=Infinite Control L=Low Wattage 2=208V T=Toggle Switch

3=240V R=Remote Control/Switch

**Example:** A lighted warmer, 48" long, high wattage, 208v, with infinite control = OHL48H2I



IEBN   Part NO.			FDL18 Thru 72 Light	ed Overhea	d Warmers	
1	Item	Part NO.				Description
76846 HOUSING FDL24 76847 HOUSING FDL30 76848 HOUSING FDL30 76849 HOUSING FDL36 76849 HOUSING FDL36 76850 HOUSING FDL46 76850 HOUSING FDL46 76851 HOUSING FDL46 76852 HOUSING FDL46 76852 HOUSING FDL46 76852 HOUSING FDL46 76853 HOUSING FDL46 76853 HOUSING FDL46 76854 HOUSING FDL46 76855 LELMENT FD54 200V 295W 76856 HOUSING FDL46 76857 HOUSING FDL46 76858 HOUSING FDL46 76858 HOUSING FDL46 76858 HOUSING FDL46 76859 ELEMENT FD69 200V 150W 76854 HOUSING FDL46 76856 LELMENT FD69 200V 150W 76857 ELEMENT FD69 200V 150W 76857 LELMENT FD69 200V 150W 76858 LELMENT FD69 200V 150W 76859 LELMENT FD69 200V 150W 76850 LELMENT FD69 200V 150W 76851 REFLECTOR FD69 76850 REFLECTOR FD69 76851 REFLECTOR FD69 76852 LELMENT FD69 200V 30W 76851 REFLECTOR FD69 76853 LELMENT FD69 200V 30W 76851 REFLECTOR FD69 76853 LELMENT FD69 200V 30W 76851 LELMENT FD69 200V 30W 76851 REFLECTOR FD69 76852 LELMENT FD69 200V 30W 76851 REFLECTOR FD69 76853 LELMENT FD69 200V 30W 76851 REFLECTOR FD69 76853 LELMENT FD69 200V 30W 76851 LELMENT FD69 200V 30W 76851 LELMENT FD69 200V 30W 76851 LELMENT FD69 200V 30W 76852 LELMENT FD69 200V 30W 76853 LELMENT						
76849 HOUSING FDL92 76850 HOUSING FDL92 76851 HOUSING FDL94 76851 HOUSING FDL94 76852 HOUSING FDL96 76852 HOUSING FDL96 76853 HOUSING FDL96 76853 HOUSING FDL96 76853 HOUSING FDL96 76854 HOUSING FDL96 76856 ELEMENT FDS 200W 150W 76857 HOUSING FDL96 76858 HOUSING FDL96 76858 HOUSING FDL96 76859 ELEMENT FDS 200W 150W 76850 HOUSING FDL96 76850 HOUSING FDL96 76851 HOUSING FDL96 76852 HOUSING FDL96 76852 HOUSING FDL96 76853 HOUSING FDL96 76854 HOUSING FDL96 76856 ELEMENT FDS 200W 150W 76856 ELEMENT FDS 200W 150W 76857 ELEMENT FDS 200W 150W 76858 ELEMENT FDS 200W 150W 76859 ELEMENT FDS 200W 150W 76859 ELEMENT FDS 200W 150W 76859 ELEMENT FDS 200W 150W 76850 RFLECTOR FD18 76860 RFLECTOR FD18 76860 RFLECTOR FD18 76860 RFLECTOR FD18 76860 RFLECTOR FD18 76861 RFLECTOR FD18 76860 RFLECTOR FD18 76860 RFLECTOR FD18 76861 RFLECTOR FD24 76800 RFLECTOR FD24 76801 RFLECTOR FD36 76801 RFLECTOR FD36 76801 RFLECTOR FD36 76811 RFLECTOR FD36 76812 RFLECTOR FD36 76813 RFLECTOR FD36 76813 RFLECTOR FD36 76814 RFLECTOR FD36 76815 RFLECTOR FD36 76816 RFLECTOR FD36 76817 ELEMENT FD72 240V 120W 76818 RFLECTOR FD66 76810 RFLECTOR FD66 76811 RFLECTOR FD66 76812 RFLECTOR FD67 76813 RFLECTOR FD66 76813 RFLECTOR FD66 76814 RFLECTOR FD66 76815 RFLECTOR FD66 76816 RFLECTOR FD66 76817 RFLECTOR FD66 76818 RFLECTOR FD66 76818 RFLECTOR FD66 76819 RFLECTOR FD66 76810 RFLECTOR FD66 76811 RFLECTOR FD66 76811 RFLECTOR FD66 76811 RFLECTOR FD66 76812 RFLECTOR FD66 76813 RFLECTOR FD66 76814 RFLECTOR FD66 76815 RFLECTOR FD66 76815 RFLECTOR FD66 76816 RFLECTOR FD66 76816 RFLECTOR FD66 76817 RFLECTOR FD66 76817 RFLECTOR FD66 76818 RFLECTOR FD66 76819 RFLECTOR FD66 76819 RFLECTOR FD66 76810 RFLECTOR FD66 76811 RFLECTOR FD66 76811 RFLECTOR FD66 76811 RFLECTOR FD66 76812 RFLECTOR FD66 76813 RFLECTOR FD66 76813 RFLECTOR FD66 76814 RFLECTOR FD66 76815 RFLECTOR FD66 76816 RFLECTOR FD66 76816 RFLECTOR FD66 76817 RFLECTOR FD66 76817 RFLECTOR FD66 76818 RFLECTOR FD66 76819 RFLECTOR FD67 76819 RFLECTOR FD67 76811 RFLECTOR FD67 76811 RFLECTOR FD67 76812 RFLECTOR FD67 76813			HOUSING FDL24	1		ELEMENT FD54 240V 1425W
T0889			HOUSING FDL30	]		ELEMENT FD54 120V 925W
78851 HOUSING FDL64 78852 HOUSING FDL60 78863 HOUSING FDL60 78864 HOUSING FDL60 78864 HOUSING FDL72 78866 ELEMENT FD60 2040 1500W 78866 ELEMENT FD60 2040 1500W 78866 ELEMENT FD60 2080 1500W 78867 ELEMENT FD60 2080 1500W 78868 ELEMENT FD60 2080 1500W 78868 ELEMENT FD60 2080 1500W 78868 ELEMENT FD60 2080 1500W 78869 ELEMENT FD60 2080 1500W 78869 ELEMENT FD60 2080 1500W 78869 ELEMENT FD60 2080 1500W 78860 ELEMENT FD60 2080 1500W 78860 ELEMENT FD60 2080 1500W 78860 EREMET FD60 2080 1500W 78860 ELEMENT FD60 2080 1500W 78860 EREMET FD60 2080 1500W 78860 EREMET FD60 2080 1500W 78860 REFLECTOR FD10 78860 REFLECTOR FD30 78860 REFLECTOR FD30 78860 REFLECTOR FD30 78860 REFLECTOR FD30 78861 REFLECTOR FD42 78861 REFLECTOR FD42 78861 REFLECTOR FD45 78861 REFLECTOR FD46 78861 REFLECTOR FD60 10 76100 ELEMENT GD2 2080 1800W 78861 REFLECTOR FD60 11 76955 MOUNTING BRACKET 78861 ELEMENT FD10 2080 400W 15 76159 NNDJATON FD60 NNDJATON FD60 78861 REFLECTOR FD70 NNDJATON FD60 NNDJATON FD6				]		
T0891				_		
T6852						
76853 HOUSING FDL66 76854 HOUSING FDL66 76854 HOUSING FDL66 76865 ELEMENT FDB0 269V 1050W 75868 ELEMENT FDB0 269V 1050W 75869 ELEMENT FDB0 269V 1050W 75869 ELEMENT FDB0 269V 1050W 75869 ELEMENT FDB6 260V 1800W 75869 ELEMENT FDB6 260V 1800W 75869 REFLECTOR FD18 76806 REFLECTOR FD18 76807 REFLECTOR FD28 76808 REFLECTOR FD28 76809 REFLECTOR FD28 76811 REFLECTOR FD24 76811 REFLECTOR FD24 76811 REFLECTOR FD36 76811 REFLECTOR FD36 76812 REFLECTOR FD36 76813 REFLECTOR FD36 76814 REFLECTOR FD36 76814 REFLECTOR FD36 76814 REFLECTOR FD36 76815 ELEMENT FD12 212 67003 76816 ELEMENT FD12 209V 300W 75833 ELEMENT FD18 209V 300W 75834 ELEMENT FD18 209V 300W 75835 ELEMENT FD18 209V 300W 75836 ELEMENT FD18 209V 300W 75837 ELEMENT FD18 209V 300W 75838 ELEMENT FD18 209V 300W 75839 ELEMENT FD18 209V 300W 75841 ELEMENT FD18 209V 300W 75852 ELEMENT FD18 209V 300W 75853 ELEMENT FD18 209V 300W 75853 ELEMENT FD18 209V 300W 75854 ELEMENT FD18 209V 300W 75855 ELEMENT FD18 209V 300W 75856 ELEMENT FD18 209V 300W 75857 ELEMENT FD18 209V 300W 75858 ELEMENT FD18 209V 300W 75859 ELEMENT FD18 209V 300W 75850 ELEMENT FD18 209V 300W 75851 ELEMENT FD18 209V 300W 75852 ELEMENT FD18 209V 300W 75853 ELEMENT FD18 209V 300W 75853 ELEMENT FD18 209V 300W 75853 ELEMENT FD18 209V 300W 75854 ELEMENT FD18 209V 300W 75855 ELEMENT FD18 209V 300W 75856 ELEMENT FD18 209V 300W 75857 ELEMENT FD18 209V 300W 75858 ELEMENT FD18 209V 300W 75859 ELEMENT FD18 209V 300W 75859 ELEMENT FD18 209V 300W 75850 ELEMENT FD18 209V 300W 75850 ELEMENT FD18 209V 300W				1		
T5894				4		
				4		
2 67004 TOGGLE SWITCH 3 75826 ELEMENT FD66 268V 1800W 4 5564-EGO INFINITE CONTROL 120V 5 758564-EGO INFINITE CONTROL 120V 7 75870 ELEMENT FD66 268V 1160W 87054-EGO INFINITE CONTROL 208V 7 75870 ELEMENT FD66 268V 1160W 87054-EGO INFINITE CONTROL 208V 7 75871 ELEMENT FD72 268V 1980W 7 75812 ELEMENT FD72 268V 1980W 7 75813 ELEMENT FD72 268V 1275W 7 75806 REFLECTOR FD36 7 75806 REFLECTOR FD36 7 75807 REFLECTOR FD36 7 75812 REFLECTOR FD36 7 75812 REFLECTOR FD36 7 75812 REFLECTOR FD36 7 75813 REFLECTOR FD36 7 75814 REFLECTOR FD36 7 75815 REFLECTOR FD36 7 75816 REFLECTOR FD36 7 75817 REFLECTOR FD36 7 75818 REFLECTOR FD36 7 75819 REFLECTOR FD36 7 75819 REFLECTOR FD36 7 75810 REFLECTOR FD36 7 75811 REFLECTOR FD36 7 75810 REFLECTOR FD36 7 75810 REFLECTOR FD36 7 75811 REFLECTOR FD36 7 75812 REFLECTOR FD36 7 75813 REFLECTOR FD36 7 75814 REFLECTOR FD36 7 75815 REFLECTOR FD36 7 75816 REFLECTOR FD36 7 75817 REFLECTOR FD36 7 75818 REFLECTOR FD36 7 75819 REFLECTOR FD36 7 75819 REFLECTOR FD36 7 75819 REFLECTOR FD36 7 75810 REFLECTOR FD36 7 75811 REFLECTOR FD36 7 75811 REFLECTOR FD36 7 75812 REFLECTOR FD36 7 75813 REFLECTOR FD36 7 75814 REFLECTOR FD36 7 75815 REFLECTOR FD36 7 75816 REFLECTOR FD36 7 75817 REFLECTOR FD36 7 75817 REFLECTOR FD36 7 75818 REFLECTOR FD36 7 75819 REFLECTOR FD36 7 75819 REFLECTOR FD36 7 75810 REFLECTOR FD3		76854	HOUSING FDL/2	4		
2 67004 TOGGLE SWITCH JS 75627 ELEMENT FD66 2409 1000W 4 55564-E6G INFINITE CONTROL 120V 75690 ELEMENT FD66 2409 1160W 75691 ELEMENT FD66 2409 1160W 75691 ELEMENT FD72 2609 1890W 75812 ELEMENT FD72 2609 1890W 75812 ELEMENT FD72 2609 1890W 75807 REFLECTOR FD18 75807 ELEMENT FD72 2609 1275W 76800 REFLECTOR FD30 76801 REFLECTOR FD30 76811 REFLECTOR FD34 9 76802 COVER SMALL 76811 REFLECTOR FD36 10 76812 REFLECTOR FD36 11 76955 MOUNTING BRACKET 76813 REFLECTOR FD36 11 76955 MOUNTING BRACKET 76814 REFLECTOR FD36 11 76955 MOUNTING BRACKET 76830 ELEMENT FD38 2400 WOUN 15 76199 RSULATION FD36 75833 ELEMENT FD38 2400 WOUN 16 89182 SMAP-1 805410 FD37 805510 F				4		
3 76100 SWITCH GUARD 4 55564-1600 INFINITE CONTROL 120V 5 758703-1600 INFINITE CONTROL 208V 87053-1600 INFINITE CONTROL 208V 5 758703-1600 INFINITE CONTROL 208V 5 5 55825 KNOB 6 76805 RELECTOR FO18 76806 REFLECTOR FO18 76806 REFLECTOR FO24 76807 REFLECTOR FO24 76807 REFLECTOR FO36 76808 REFLECTOR FO36 76808 REFLECTOR FO36 76809 REFLECTOR FO36 76801 REFLECTOR FO36 76809 REFLECTOR FO36 76801 REFLECTOR FO36 76801 REFLECTOR FO36 76809 REFLECTOR FO36 76809 REFLECTOR FO36 76801 REFLECTOR FO36 76801 REFLECTOR FO36 76801 REFLECTOR FO36 76801 REFLECTOR FO36 76803 REFLECTOR FO36 76803 REFLECTOR FO36 76804 REFLECTOR FO36 76805 REFLECTOR FO36 76807 REFLECTOR FO36 76808 REFLECTOR FO36 76809 REFLECTOR FO36 76809 REFLECTOR FO36 76801 REFLECTOR FO36 76801 REFLECTOR FO36 76801 REFLECTOR FO36 76803 REFLECTOR FO36 76804 REFLECTOR FO36 10 76106 ELEMENT GUARD 11 76905 MONING BBACKET 13 65630 PLOT URIT 14 WIRE SET: SPECIFY MODEL NO. 75833 REMENT FO18 208V 400W 15 76192 SNAP-18 BUSHING 75833 REMENT FO18 208V 400W 16 89182 SNAP-18 BUSHING 75833 REMENT FO18 208V 400W 17 76193 INSULATION FO18 HIPUFO72 75851 REMENT FO18 208V 500W 75861 REMENT FO18 208V 500W 75868 REMENT FO18 208V 500W 7	2	67004	TOCCLE SWITCH	1		
4				1		
87093-E60 NIPHITE CONTROL 208V 75811 ELEMENT FD72 208V 1980W 5 S 55825 KNOB 75872 ELEMENT FD72 208V 1980W 75810 ELEMENT FD72 208V 1980W 75810 F0806 REFLECTOR FD18 75872 ELEMENT FD72 208V 1275W 75806 REFLECTOR FD34 75807 ELEMENT FD72 208V 1275W 75807 REFLECTOR FD36 75808 REFLECTOR FD36 75808 REFLECTOR FD36 75808 REFLECTOR FD36 75808 REFLECTOR FD36 75809 REFLECTOR FD36 75810 REFLECTOR FD36 75810 REFLECTOR FD36 75811 REFLECTOR FD36 75812 REFLECTOR FD68 8 8 76801 COVER LARGE 75811 REFLECTOR FD69 10 75816 ELEMENT GLARD 75813 REFLECTOR FD60 11 75813 REFLECTOR FD60 11 75813 REFLECTOR FD60 11 75813 REFLECTOR FD60 11 75813 REFLECTOR FD72 12 67003 DN-OFF PLATE 75813 REFLECTOR FD72 12 67003 DN-OFF PLATE 75813 REFLECTOR FD72 14 WIRE SET: SPECIFY MODEL NO. 75833 REMENT FD18 208V 400W 16 89182 SNAP-IN BUSHING 75833 REMENT FD18 208V 400W 17 75833 REMENT FD18 208V 400W 17 75833 REMENT FD18 208V 400W 17 76193 NNLATION FD18 THE FD72 75851 REMENT FD18 208V 200W 75813 REMENT FD28 208V 750W 76195 REMENT FD28 208V 750W 76195 REMENT FD28 208V 750W 76195 REMENT FD30 208V 75				1		
S7053-E60	7			†		
Total				1		
Fig. 12	5			1		
T8800				1		
T6807			REFLECTOR FD24	]		
76808   REFLECTOR FD36   REFLECTOR FD42   76810   REFLECTOR FD42   76811   REFLECTOR FD44   9   76802   C.OVER LARGE   76811   REFLECTOR FD64   9   76802   C.OVER SMALL   76812   REFLECTOR FD66   10   76106   ELEMENT GUARD   76813   REFLECTOR FD66   11   76955   MOUNTING BRACKET   76814   REFLECTOR FD672   12   67003   ON-OFF PLATE   13   56530   PILOT LIGHT   T. 14   WIRE SET. SPECIFY MODEL NO.				]		<u> </u>
T6809   REFLECTOR FD48   8   76801   COVER LARGE		76808	REFLECTOR FD36	]		
T6810   REFLECTOR FD64   9   76802   COVER LARGE		76809	REFLECTOR FD42	<u></u>		
T6812   REFLECTOR FD60   10   76106   ELEMENT GUARD					76801	
T6813		76811	REFLECTOR FD54		76802	
Total						
13   56530   PILOT LIGHT						
14		76814	REFLECTOR FD72			
7 75801 ELEMENT FD18 120V 400W 15 76159 END COVER RH DL 75833 ELEMENT FD18 220V 400W 16 89182 SNAP-IN BUSHING 75830 ELEMENT FD18 240V 400W 17 76189 INSULATION FD18 THRU FD72 75851 ELEMENT FD18 120V 250W 18 76190 INSULATION FD18 THRU FD72 758574 ELEMENT FD18 240V 320W 76191 INSULATION FD24 75874 ELEMENT FD18 240V 320W 76191 INSULATION FD24 75813 ELEMENT FD18 240V 575W 76193 INSULATION FD36 75813 ELEMENT FD24 120V 575W 76193 INSULATION FD36 75814 ELEMENT FD24 240V 575W 76195 INSULATION FD36 75875 ELEMENT FD24 240V 350W 76195 INSULATION FD48 75875 ELEMENT FD24 240V 350W 76199 INSULATION FD60 75876 ELEMENT FD32 208V 560W 76199 INSULATION FD54 75892 ELEMENT FD30 208V 760W 76199 INSULATION FD72 75820 ELEMENT FD30 208V 760W 76199 INSULATION FD72 75831 ELEMENT FD30 208V 450W 76211 LIGHT SUPPORT DL18 75853 ELEMENT FD30 208V 450W 76211 LIGHT SUPPORT DL18 75860 ELEMENT FD30 208V 450W 76213 LIGHT SUPPORT DL24 758603 ELEMENT FD30 208V 450W 76214 LIGHT SUPPORT DL30 75897 ELEMENT FD30 208V 450W 76215 LIGHT SUPPORT DL42 758603 ELEMENT FD36 120V 920W 76216 LIGHT SUPPORT DL44 758603 ELEMENT FD36 200V 350W 76218 LIGHT SUPPORT DL44 758603 ELEMENT FD36 200V 350W 76218 LIGHT SUPPORT DL45 75865 ELEMENT FD36 240V 550W 76218 LIGHT SUPPORT DL46 758654 ELEMENT FD36 240V 550W 76218 LIGHT SUPPORT DL46 758654 ELEMENT FD36 240V 550W 76218 LIGHT SUPPORT DL46 758654 ELEMENT FD36 240V 550W 76218 LIGHT SUPPORT DL46 758654 ELEMENT FD36 240V 550W 76218 LIGHT SUPPORT DL46 758654 ELEMENT FD36 240V 550W 76218 LIGHT SUPPORT DL46 758654 ELEMENT FD36 240V 550W 76219 LIGHT SUPPORT DL66 75855 ELEMENT FD36 240V 550W 76219 LIGHT SUPPORT DL66 75855 ELEMENT FD36 240V 550W 76874 COATED LIGHT BUB 240V 40W 75858 ELEMENT FD36 240V 550W 76878 PLEMENT FD36 240V 550W 76879 PLEMENT FD36 240V 550W 76878 PLEMENT					56530	
T8833						
T5830	7					
T5881						
T5873						
T5874				1 18		
T5861				1		
75813				1		
T5814				1		
T5852				1		
T5875				1		
75876				1		
T5802				1		
T5820				1		
T5831				19	76211	
75877		75831	ELEMENT FD30 240V 760W	]	76212	
75878				]		
75803				_		
75804   ELEMENT FD36 208V 920W   76217   LIGHT SUPPORT DL54     75805   ELEMENT FD36 240V 920W   76218   LIGHT SUPPORT DL60     75854   ELEMENT FD36 120V 575W   76219   LIGHT SUPPORT DL66     75855   ELEMENT FD36 208V 575W   76220   LIGHT SUPPORT DL72     75856   ELEMENT FD36 240V 575W   76220   LIGHT SUPPORT DL72     75819   ELEMENT FD42 120V 1100W   75821   ELEMENT FD42 208V 1100W   20   75917   TWIN LAMPHOLDER     75822   ELEMENT FD42 240V 1100W   21   75916   COATED LIGHT BULB 120V 40W     75857   ELEMENT FD42 240V 675W   76874   COATED LIGHT BULB 240V 40W     75858   ELEMENT FD42 208V 675W   22   76803   END PLATE     75859   ELEMENT FD42 240V 675W   23   76804   ELEMENT SUPPORT     75806   ELEMENT FD48 120V 1265W   75807   ELEMENT FD48 120V 1265W   23   76804   SELF RETAINING FASTENER     75808   ELEMENT FD48 240V 1265W   89087   8-32 X 3/16 MACHINE SCREW     75861   ELEMENT FD48 208V 800W   88993   10-32 X 3/8 NYLOCK MACHINE     75862   ELEMENT FD48 240V 800W   89059   #10 EXTERNAL LOCKWASHER				1		
75805				1		
75854         ELEMENT FD36 120V 575W         76219         LIGHT SUPPORT DL66           75855         ELEMENT FD36 208V 575W         76220         LIGHT SUPPORT DL72           75856         ELEMENT FD36 240V 575W         76220         LIGHT SUPPORT DL72           75819         ELEMENT FD42 120V 1100W         TWIN LAMPHOLDER           75821         ELEMENT FD42 208V 1100W         20         75917         TWIN LAMPHOLDER           75852         ELEMENT FD42 240V 1100W         21         75916         COATED LIGHT BULB 120V 40W           75857         ELEMENT FD42 120V 675W         76874         COATED LIGHT BULB 240V 40W           75858         ELEMENT FD42 240V 675W         22         76803         END PLATE           75806         ELEMENT FD48 120V 1265W         23         76804         ELEMENT SUPPORT           75807         ELEMENT FD48 208V 1265W         58004         SELF RETAINING FASTENER           75808         ELEMENT FD48 240V 1265W         89087         8-32 X 3/16 MACHINE SCREW           75860         ELEMENT FD48 120V 800W         88993         10-32 X 3/8 NYLOCK MACHINE           75861         ELEMENT FD48 240V 800W         88909         8-18 X 3/8 SHEET METAL (AB)           75862         ELEMENT FD48 240V 800W         89059         #10 EXTERNAL L				1		
75855				4		
75856         ELEMENT FD36 240V 575W           75819         ELEMENT FD42 120V 1100W           75821         ELEMENT FD42 208V 1100W         20         75917         TWIN LAMPHOLDER           75822         ELEMENT FD42 240V 1100W         21         75916         COATED LIGHT BULB 120V 40W           75857         ELEMENT FD42 120V 675W         76874         COATED LIGHT BULB 240V 40W           75858         ELEMENT FD42 208V 675W         22         76803         END PLATE           75859         ELEMENT FD42 240V 675W         23         76804         ELEMENT SUPPORT           75806         ELEMENT FD48 120V 1265W         Parts Not Shown           75807         ELEMENT FD48 208V 1265W         58004         SELF RETAINING FASTENER           75808         ELEMENT FD48 240V 1265W         89087         8-32 X 3/16 MACHINE SCREW           75860         ELEMENT FD48 120V 800W         88993         10-32 X 3/8 NYLOCK MACHINE           75861         ELEMENT FD48 240V 800W         88909         8-18 X 3/8 SHEET METAL (AB)           75862         ELEMENT FD48 240V 800W         89059         #10 EXTERNAL LOCKWASHER				4		
75819         ELEMENT FD42 120V 1100W         20         75917         TWIN LAMPHOLDER           75821         ELEMENT FD42 240V 1100W         20         75917         TWIN LAMPHOLDER           75822         ELEMENT FD42 240V 1100W         21         75916         COATED LIGHT BULB 120V 40W           75857         ELEMENT FD42 120V 675W         76874         COATED LIGHT BULB 240V 40W           75858         ELEMENT FD42 208V 675W         22         76803         END PLATE           75859         ELEMENT FD42 240V 675W         23         76804         ELEMENT SUPPORT           75806         ELEMENT FD48 120V 1265W         Parts Not Shown           75807         ELEMENT FD48 208V 1265W         58004         SELF RETAINING FASTENER           75808         ELEMENT FD48 240V 1265W         89087         8-32 X 3/16 MACHINE SCREW           75860         ELEMENT FD48 120V 800W         88993         10-32 X 3/8 NYLOCK MACHINE           75861         ELEMENT FD48 240V 800W         88909         8-18 X 3/8 SHEET METAL (AB)           75862         ELEMENT FD48 240V 800W         89059         #10 EXTERNAL LOCKWASHER				4	76220	LIGHT SUPPORT DL72
75821         ELEMENT FD42 208V 1100W         20         75917         TWIN LAMPHOLDER           75822         ELEMENT FD42 240V 1100W         21         75916         COATED LIGHT BULB 120V 40W           75857         ELEMENT FD42 120V 675W         76874         COATED LIGHT BULB 240V 40W           75858         ELEMENT FD42 208V 675W         22         76803         END PLATE           75859         ELEMENT FD42 240V 675W         23         76804         ELEMENT SUPPORT           75806         ELEMENT FD48 120V 1265W         Parts Not Shown           75807         ELEMENT FD48 208V 1265W         58004         SELF RETAINING FASTENER           75808         ELEMENT FD48 240V 1265W         89087         8-32 X 3/16 MACHINE SCREW           75860         ELEMENT FD48 120V 800W         88993         10-32 X 3/8 NYLOCK MACHINE           75861         ELEMENT FD48 240V 800W         88909         8-18 X 3/8 SHEET METAL (AB)           75862         ELEMENT FD48 240V 800W         89059         #10 EXTERNAL LOCKWASHER				4		
75822         ELEMENT FD42 240V 1100W         21         75916         COATED LIGHT BULB 120V 40W           75857         ELEMENT FD42 120V 675W         76874         COATED LIGHT BULB 240V 40W           75858         ELEMENT FD42 208V 675W         22         76803         END PLATE           75859         ELEMENT FD42 240V 675W         23         76804         ELEMENT SUPPORT           75806         ELEMENT FD48 120V 1265W         Parts Not Shown           75807         ELEMENT FD48 208V 1265W         58004         SELF RETAINING FASTENER           75808         ELEMENT FD48 240V 1265W         89087         8-32 X 3/16 MACHINE SCREW           75860         ELEMENT FD48 120V 800W         88993         10-32 X 3/8 NYLOCK MACHINE           75861         ELEMENT FD48 240V 800W         88909         8-18 X 3/8 SHEET METAL (AB)           75862         ELEMENT FD48 240V 800W         89059         #10 EXTERNAL LOCKWASHER				20	75017	TWIN I AMDUOLDED
75857         ELEMENT FD42 120V 675W         76874         COATED LIGHT BULB 240V 40W           75858         ELEMENT FD42 208V 675W         22         76803         END PLATE           75859         ELEMENT FD42 240V 675W         23         76804         ELEMENT SUPPORT           75806         ELEMENT FD48 120V 1265W         Parts Not Shown           75807         ELEMENT FD48 208V 1265W         58004         SELF RETAINING FASTENER           75808         ELEMENT FD48 240V 1265W         89087         8-32 X 3/16 MACHINE SCREW           75860         ELEMENT FD48 120V 800W         88993         10-32 X 3/8 NYLOCK MACHINE           75861         ELEMENT FD48 208V 800W         88909         8-18 X 3/8 SHEET METAL (AB)           75862         ELEMENT FD48 240V 800W         89059         #10 EXTERNAL LOCKWASHER						
75858         ELEMENT FD42 208V 675W         22         76803         END PLATE           75859         ELEMENT FD42 240V 675W         23         76804         ELEMENT SUPPORT           75806         ELEMENT FD48 120V 1265W         Parts Not Shown           75807         ELEMENT FD48 208V 1265W         58004         SELF RETAINING FASTENER           75808         ELEMENT FD48 240V 1265W         89087         8-32 X 3/16 MACHINE SCREW           75860         ELEMENT FD48 120V 800W         88993         10-32 X 3/8 NYLOCK MACHINE           75861         ELEMENT FD48 208V 800W         88909         8-18 X 3/8 SHEET METAL (AB)           75862         ELEMENT FD48 240V 800W         89059         #10 EXTERNAL LOCKWASHER				┥ ~1		
75859         ELEMENT FD42 240V 675W         23         76804         ELEMENT SUPPORT           75806         ELEMENT FD48 120V 1265W         Parts Not Shown           75807         ELEMENT FD48 208V 1265W         58004         SELF RETAINING FASTENER           75808         ELEMENT FD48 240V 1265W         89087         8-32 X 3/16 MACHINE SCREW           75860         ELEMENT FD48 120V 800W         88993         10-32 X 3/8 NYLOCK MACHINE           75861         ELEMENT FD48 208V 800W         88909         8-18 X 3/8 SHEET METAL (AB)           75862         ELEMENT FD48 240V 800W         89059         #10 EXTERNAL LOCKWASHER				22		
75806         ELEMENT FD48 120V 1265W         Parts Not Shown           75807         ELEMENT FD48 208V 1265W         58004         SELF RETAINING FASTENER           75808         ELEMENT FD48 240V 1265W         89087         8-32 X 3/16 MACHINE SCREW           75860         ELEMENT FD48 120V 800W         88993         10-32 X 3/8 NYLOCK MACHINE           75861         ELEMENT FD48 208V 800W         88909         8-18 X 3/8 SHEET METAL (AB)           75862         ELEMENT FD48 240V 800W         89059         #10 EXTERNAL LOCKWASHER						
75807         ELEMENT FD48 208V 1265W         58004         SELF RETAINING FASTENER           75808         ELEMENT FD48 240V 1265W         89087         8-32 X 3/16 MACHINE SCREW           75860         ELEMENT FD48 120V 800W         88993         10-32 X 3/8 NYLOCK MACHINE           75861         ELEMENT FD48 208V 800W         88909         8-18 X 3/8 SHEET METAL (AB)           75862         ELEMENT FD48 240V 800W         89059         #10 EXTERNAL LOCKWASHER				20		
75808         ELEMENT FD48 240V 1265W         89087         8-32 X 3/16 MACHINE SCREW           75860         ELEMENT FD48 120V 800W         88993         10-32 X 3/8 NYLOCK MACHINE           75861         ELEMENT FD48 208V 800W         88909         8-18 X 3/8 SHEET METAL (AB)           75862         ELEMENT FD48 240V 800W         89059         #10 EXTERNAL LOCKWASHER						
75860         ELEMENT FD48 120V 800W         88993         10-32 X 3/8 NYLOCK MACHINE           75861         ELEMENT FD48 208V 800W         88909         8-18 X 3/8 SHEET METAL (AB)           75862         ELEMENT FD48 240V 800W         89059         #10 EXTERNAL LOCKWASHER				i		
75861 ELEMENT FD48 208V 800W 88909 8-18 X 3/8 SHEET METAL (AB) 75862 ELEMENT FD48 240V 800W 89059 #10 EXTERNAL LOCKWASHER				1		
75862 ELEMENT FD48 240V 800W 89059 #10 EXTERNAL LOCKWASHER				1		
				]		
	<u></u>	75823	ELEMENT FD54 120V 1425W	<u></u>	88961	10-24 HEX NUT GREEN-GROUND

Model "FDD" or "FDDL" Dual Overhead Warmers Replacement Parts Catalog FDD or FDDL Followed By 18, 24, 30, 36, 42, 48, 54, 60, 66, or 72

	High Wa	ttage Units	Low Wattage Units		
Length	FDD Series	FDDL Series	FDD Series	FDDL Series	
18	120V 800W	120V 880W	120V 500W	120V 580W	
18	208V 800W	208V 862W	208V 500W	208V 562W	
18	230V 735W	230V 809W	230V 588W	230V 662W	
18	240V 800W	240V 880W	240V 640W	240V 720W	
24	120V 1150W	120V 1230W	120V 700W	120V 780W	
24	208V 1150W	208V 1212W	208V 700W	208V 762W	
24	230V 1057W	230V 1130W	230V 643W	230V 717W	
24	240V 1150W	240V 1230W	240V 700W	240V 780W	
30	120V 1520W	120V 1600W	120V 900W	120V 980W	
30	208V 1520W	208V 1582W	208V 900W	208V 962W	
30	230V 1396W	230V 1470W	230V 827W	230V 901W	
30	240V 1520W	240V 1600W	240V 900W	240V 980W	
36	120V 1840W	120V 2000W	120V 1150W	120V 1310W	
36	208V 1840W	208V 1964W	208V 1150W	208V 1274W	
36	230V 1690W	230V 1837W	230V 1057W	230V 1204W	
36	240V 1840W	240V 2000W	240V 1150W	240V 1310W	
42	120V 2200W	120V 2360W	120V 1350W	120V 1510W	
42	208V 2200W	208V 2324W	208V 1350W	208V 1474W	
42	230V 2021W	230V 2168W	230V 1240W	230V 1387W	
42	240V 2200W	240V 2360W	240V 1350W	240V 1510W	
48	120V 2530W	120V 2690W	120V 1600W	120V 1760W	
48	208V 2530W	208V 2654W	208V 1600W	208V 1724W	
48	230V 2324W	230V 2471W	230V 1470W	230V 1617W	
48	240V 2530W	240V 2690W	240V 1600W	240V 1760W	
54	120V 2850W	120V 3010W	120V 1850W	120V 2010W	
54	208V 2850W	208V 2974W	208V 1850W	208V 1974W	
54	230V 2618W	230V 2765W	230V 1700W	230V 1846W	
54	240V 2850W	240V 3010W	240V 1850W	240V 2010W	
60	120V 3200W	120V 3440W	120V 2100W	120V 2340W	
60	208V 3220W	208V 3406W	208V 2100W	208V 2286W	
60	230V 2958W	230V 3178W	230V 1929W	230V 2150W	
60	240V 3220W	240V 3460W	240V 2100W	240V 2340W	
66	208V 3600W	208V 3786W	208V 2320W	208V 2506W	
66	230V 3307W	230V 3527W	230V 2131W	230V 2352W	
66	240V 3600W	240V 3840W	240V 2320W	240V 2560W	
72	208V 3960W	208V 4146W	208V 2550W	208V 2736W	
72	230V 3637W	230V 3858W	230V 2342W	230V 2563W	
72	240V 3960W	240V 4200W	240V 2550W	240V 2790W	

For complete style and option designation:

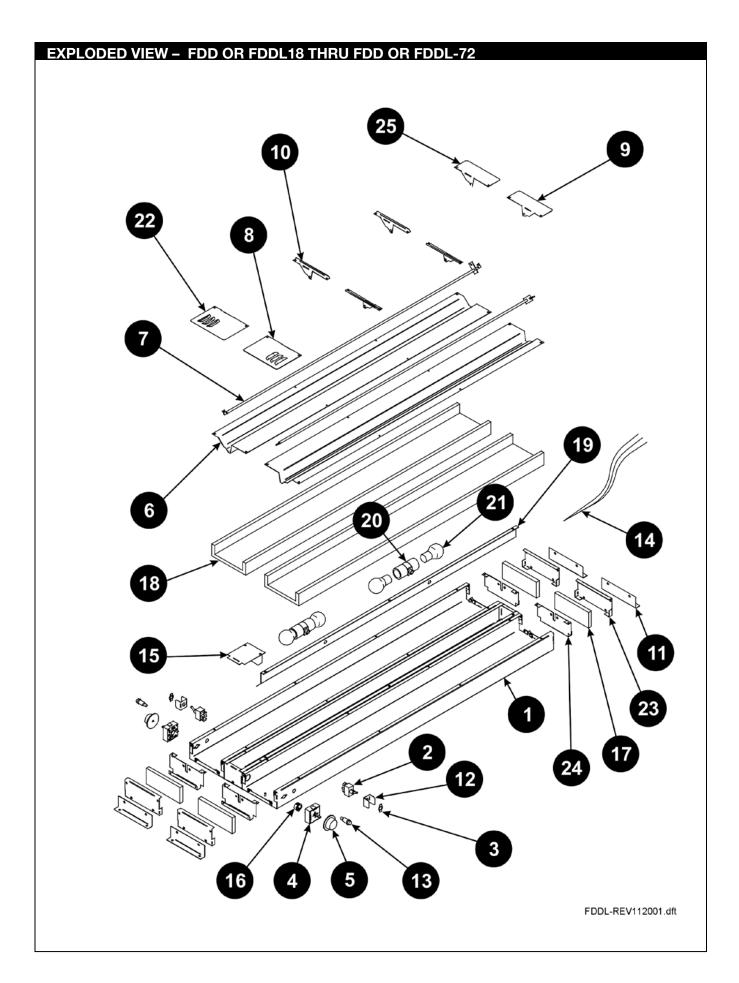
Add one suffix from each following categories after the model and length

Wattage Voltage Switch

H=High Wattage 1=120V I=Infinite Control L=Low Wattage 2=208V T=Toggle Switch

3=240V R=Remote Control/Switch

Example: A lighted dual warmer, 48" long, high wattage, 208v, with toggle switch = OHDL48H2T



		FDD or FDDL18 Thru	72 Overhea	ad Warmers	
Item	Part NO.	Description	Item	Part NO.	Description
1	76855	HOUSING FDD/FDDL18		75863	ELEMENT FD54 120V 925W
	76856	HOUSING FDD/FDDL24	_	75864	ELEMENT FD54 208V 925W
	76857 76858	HOUSING FDD/FDDL30 HOUSING FDD/FDDL36	4	75865 75817	ELEMENT FD54 240V 925W ELEMENT FD60 120V 1600W
	76859	HOUSING FDD/FDDL30	-	75809	ELEMENT FD60 120V 1600W  ELEMENT FD60 208V 1610W
	76860	HOUSING FDD/FDDL48	1	75810	ELEMENT FD60 240V 1610W
	76861	HOUSING FDD/FDDL54	]	75866	ELEMENT FD60 120V 1050W
	76862	HOUSING FDD/FDDL60	_	75867	ELEMENT FD60 208V 1050W
	76863 76864	HOUSING FDD/FDDL66 HOUSING FDD/FDDL72	-	75868 75826	ELEMENT FD60 240V 1050W ELEMENT FD66 208V 1800W
	70004	HOOSING FDD/FDDL72	-	75827	ELEMENT FD66 240V 1800W
			1	75869	ELEMENT FD66 208V 1160W
2	67004	TOGGLE SWITCH		75870	ELEMENT FD66 240V 1160W
3	76100	SWITCH GUARD	_	75811	ELEMENT FD72 208V 1980W
4	55564-EG0 87054-EG0	INFINITE CONTROL 120V INFINITE CONTROL 208V	4	75812 75871	ELEMENT FD72 240V 1980W ELEMENT FD72 208V 1275W
	87053-EG0	INFINITE CONTROL 208V INFINITE CONTROL 240V	-	75872	ELEMENT FD72 208V 1275W  ELEMENT FD72 240V 1275W
5	55825	KNOB	1	13012	ELLIVILINI I DI Z 240V 1213VV
6	76985	REFLECTOR FD18 DIRECTED			
	76986	REFLECTOR FD24 DIRECTED			
	76987	REFLECTOR FD30 DIRECTED	<del>                                     </del>	77464	OOVED LABOR DU
	76988 76989	REFLECTOR FD36 DIRECTED REFLECTOR FD42 DIRECTED	8 9	77151 77155	COVER LARGE RH COVER SMALL RH
	76989 76990	REFLECTOR FD42 DIRECTED  REFLECTOR FD48 DIRECTED	10	77157	ELEMENT GUARD
	76991	REFLECTOR FD54 DIRECTED	11	76955	MOUNTING BRACKET
	76992	REFLECTOR FD60 DIRECTED	12	67003	ON-OFF PLATE
	76993	REFLECTOR FD66 DIRECTED	13	56530	PILOT LIGHT
	76994	REFLECTOR FD72 DIRECTED	14	70450	WIRE SET: SPECIFY MODEL NO.
			15 16	76159 89182	END COVER RH DL SNAP-IN BUSHING
7	75801	ELEMENT FD18 120V 400W	17	76189	INSULATION FD18 THRU FD72
, i	75833	ELEMENT FD18 208V 400W	18	76190	INSULATION FD18
	75830	ELEMENT FD18 240V 400W		76191	INSULATION FD24
	75851	ELEMENT FD18 120V 250W	_	76192	INSULATION FD30
	75873	ELEMENT FD18 208V 250W	4	76193 76194	INSULATION FD36 INSULATION FD42
	75874 75461	ELEMENT FD18 240V 320W ELEMENT FD24 120V 575W	-	76194	INSULATION FD42
	75813	ELEMENT FD24 720V 575W	1	76196	INSULATION FD54
	75814	ELEMENT FD24 240V 575W		76197	INSULATION FD60
	75852	ELEMENT FD24 120V 350W		76198	INSULATION FD66
	75875	ELEMENT FD24 208V 350W	10	76199	INSULATION FD72
	75876 75802	ELEMENT FD24 240V 350W ELEMENT FD30 120V 760W	19	76211 76212	LIGHT SUPPORT DL18 LIGHT SUPPORT DL24
	75820	ELEMENT FD30 120V 760W	-	76213	LIGHT SUPPORT DL30
	75831	ELEMENT FD30 240V 760W		76214	LIGHT SUPPORT DL36
	75853	ELEMENT FD30 120V 450W	]	76215	LIGHT SUPPORT DL42
	75877	ELEMENT FD30 208V 450W	_	76216	LIGHT SUPPORT DL48
	75878	ELEMENT FD30 240V 450W	-	76217	LIGHT SUPPORT DL54
	75803 75804	ELEMENT FD36 120V 920W ELEMENT FD36 208V 920W	-	76218 76219	LIGHT SUPPORT DL60 LIGHT SUPPORT DL66
	75805	ELEMENT FD36 240V 920W	1	76220	LIGHT SUPPORT DL72
	75854	ELEMENT FD36 120V 575W	j		
	75855	ELEMENT FD36 208V 575W			
	75856	ELEMENT FD36 240V 575W	20	75917	TWIN LAMPHOLDER
	75819 75821	ELEMENT FD42 120V 1100W ELEMENT FD42 208V 1100W	21	75916 76874	COATED LIGHT BULB 120V 40W COATED LIGHT BULB 240V 40W
	75821 75822	ELEMENT FD42 208V 1100W ELEMENT FD42 240V 1100W	22	76874	COVER LARGE LH
	75857	ELEMENT FD42 120V 675W	23	76803	END PLATE
	75858	ELEMENT FD42 208V 675W	24	77158	ELEMENT SUPPORT
	75859	ELEMENT FD42 240V 675W	25	77156	COVER SMALL LH
	75806 75807	ELEMENT FD48 120V 1265W			Parts Not Shown
	75807 75808	ELEMENT FD48 208V 1265W ELEMENT FD48 240V 1265W	-	58004 89087	SELF RETAINING FASTENER 8-32 X 3/16 MACHINE SCREW
	75860	ELEMENT FD48 240V 1265W ELEMENT FD48 120V 800W	┪	88993	10-32 X 3/8 NYLOCK MACHINE
	75861	ELEMENT FD48 208V 800W	j	88909	8-18 X 3/8 SHEET METAL (AB)
	75862	ELEMENT FD48 240V 800W	]	89059	#10 EXTERNAL LOCKWASHER
	75823	ELEMENT FD54 120V 1425W	4	88961	10-24 HEX NUT GREEN-GROUND
	75824	ELEMENT FD54 208V 1425W	4	46877	1/8-27 X 3/4 NIPPLE
	75825	ELEMENT FD54 240V 1425W		46876	1/8-27 NUT

# IMPORTANT FOR FUTURE REFERENCE Please complete this information and retain this manual for the life of the equipment. For Warranty Service and/or Parts, this information is required. Serial Number Date Purchased Model Number Notes

# APW Wyott EQUIPMENT LIMITED WARRANTY

APW Wyott Foodservice Equipment Company warrants its equipment against defects in materials and workmanship, subject to the following conditions:

This warranty applies to the original owner only and is not assignable.

Should any product fail to function in its intended manner under normal use within the limits defined in this warranty, at the option of APW Wyott such product will be repaired or replaced by APW Wyott or its Authorized Service Agency. APW Wyott will only be responsible for charges incurred or service performed by its Authorized Service Agencies. The use of other than APW Wyott Authorized Service Agencies will void this warranty and APW Wyott will not be responsible for such work or any charges associated with same. The closest APW Wyott Authorized Service Agent must be used.

This warranty covers products shipped into the 48 contiguous United States, Hawaii, metropolitan areas of Alaska and Canada. There will be no labor coverage for equipment located on any island not connected by roadway to the mainland.

Warranty coverage on products used outside the 48 contiguous United States, Hawaii, and metropolitan areas of Alaska and Canada may vary. Contact the international APW Wyott distributor, dealer, or service agency for details.

### Time Period

One year for parts and one year for labor, effective from the date of purchase by the original owner. The Authorized Service Agency may, at their option, require proof of purchase. Parts replaced under this warranty are warranted for the un-expired portion of the original product warranty only.

# Exceptions

- \* Gas/Electric Cookline: Models GCB, GCRB, GF, GGM, GGT, CHP-H, EF, EG, EHP. Three (2) Year Warranty on all component parts, except switches and thermostats. (2 additional years on parts only.)
- \* Broiler Briquettes, Rock Grates, Cooking Grates, Burner Shields, Fireboxes: 90 Day Material Only. No Labor.
- \* Heat Strips: Models FD, FDL, FDD, FDDL. Two (2) Year Warranty on element only. No labor second year.
- \* Glass Windows, Doors, Seals, Rubber Seals, Light Bulbs: 90 Day Material Only. No Labor.

In all cases, parts covered by extended warranty will be shipped FOB the factory after the first year.

### **Portable Carry In Products**

Equipment weighing over 70 pounds or permanently installed will be serviced on-site as per the terms of this warranty. Equipment weighing 70 pounds or under, and which is not permanently installed, i.e. with cord and plug, is considered portable and is subject to the following warranty handling limitations. If portable equipment fails to operate in its intended manner on the first day of connection, or use, at APW Wyott's option or its Authorized Service Agency, it will be serviced on site or replaced.

From day two through the conclusion of this warranty period, portable units must be taken to or sent prepaid to the APW Wyott Authorized Service Agency for in-warranty repairs. No mileage or travel charges are allowed on portable units after the first day of use. If the customer wants on-site service, they may receive same by paying the travel and mileage charges. Exceptions to this rule: (1) countertop warmers and cookers, which are covered under the Enhanced Warranty Program, and (2) toasters or rollergrills which have in store service.

### **Exclusions**

The following conditions are not covered by warranty:

- \* Equipment failure relating to improper installation, improper utility connection or supply and problems due to ventilation.
- \* Equipment that has not been properly maintained, calibration of controls, adjustments, damage from improper cleaning and water damage to controls.
- \* Equipment that has not been used in an appropriate manner, or has been subject to misuse or misapplication, neglect, abuse, accident, alteration, negligence, damage during transit, delivery or installation, fire, flood, riot or act of god.
- \* Equipment that has the model number or serial number removed or altered.

If the equipment has been changed, altered, modified or repaired by other than an Authorized Service Agency during or after the warranty period, then the manufacturer shall not be liable for any damages to any person or to any property, which may result from the use of the equipment thereafter.

This warranty does not cover services performed at overtime or premium labor rates. Should service be required at times which normally involve overtime or premium labor rates, the owner shall be charged for the difference between normal service rates and such premium rates. APW Wyott does not assume any liability for extended delays in replacing or repairing any items beyond its control.

In all cases, the use of other than APW Wyott Authorized OEM Replacement Parts will void this warranty.

This equipment is intended for commercial use only. Warranty is void if equipment is installed in other than commercial application.

### **Water Quality Requirements**

Water supply intended for a unit that has in excess of 3.0 grains of hardness per gallon (GPG) must be treated or softened before being used. Water containing over 3.0 GPG will decrease the efficiency and reduce the operation life of the unit.

Note: Product failure caused by liming or sediment buildup is not covered under warranty.

"THE FOREGOING WARRANTY IS IN LIEU OF ANY AND ALL OTHER WARRANTIES EXPRESSED OR IMPLIED INCLUDING ANY IMPLIED WARRANTY OF MERCHANTABILITY OR FITNESS FOR PARTICULAR PURPOSES AND CONSTITUTES THE ENTIRE LIABILITY OF APW WYOTT. IN NO EVENT DOES THE LIMITED WARRANTY EXTEND BEYOND THE TERMS STATED HEREIN."

9/05