# **DESIGNER LINE SANDWICH UNIT**

Model: **D72N12C** 

# Designer line

Natural Refrigerant R-290 Model

# 72" Cutting Top Sandwich Unit Refrigerator with Solid Door - 12 Pans

Stainless steel front, top and end panels and interior.



## **Options and Accessories**

(upcharge and lead times may apply)	
Stainless steel back	Rear-mounted cutting board
Overshelves (single or double)	Composite cutting board
Add'l epoxy-coated steel shelves	Flat insulated night cover
Stainless steel shelves	Vision panel lid
Door locks	Modified pan openings
Casters	

Consult factory for other model configurations, options and accessories.

Project Name:		
Model Specified:		
Location:		
Item No:	Quantity:	
AIA #:	SIS #:	

# **Standard Model Features**

### **REFRIGERATION SYSTEM**

Performance-rated refrigeration system
Natural, environmentally-safe, high-efficiency R-290 refrigerant <sup>1</sup>
Unique air flow distribution allows pan product to maintain 33° - 41°F
Automatic, hot gas condensate evaporator
Non-corrosive, plasticized fin evaporator coil
Easily serviceable, back mounted compressor
Expansion valve system

### **CABINET ARCHITECTURE**

2" non-CFC polyurethane foam insulation	
Smooth, polished chrome door handles	
Spring loaded, self closing doors	
Magnetic snap-in door gaskets	
Heavy-duty, epoxy-coated steel shelves	
19" deep, full length nylon cutting board	
Insulated lid	
Completely enclosed, vented and removable case back	
6" adjustable stainless steel legs	

### **MODEL FEATURES**

(12) 1/6 size recessed pans, 4" deep
Removable interior tub below pans
Electronic controller w/digital display & hi-low alarm
Field rehingeable doors

<sup>1</sup> R-290 refrigerant meets all federal and state regulatory requirements.



Toll-Free: 800-523-7138 Phone: 215-244-1400 Fax: 215-244-9579

539 Dunksferry Road Bensalem, PA 19020 www.continentalrefrigerator.com

**APPROVAL:** 

#### **Model Specifications**

## DIMENSIONAL DATA

Net Capacity (cu. ft.)	20.6 (583 cu l)
1/6 Size Pans (4" deep)	12
Width, Overall (in.)	72 (1829 mm)
Depth, Overall (in.) (incl. cutting board & bumpers)	38 1/4 (972 mm)
Depth, Cutting Board (in.)	19 (483 mm)
Height, Overall (in.) (incl. 6" legs)	43 1/4 (1099 mm)
Shelf Area (sq. ft.)	10.2 (.9 sq m)
No. of Shelves	3
No. of Doors	3
Interior Depth (in.)	See Drawing
Interior Height (in.)	26 1/4 (667 mm)
Interior Width (in.)	68 (1727 mm)

#### **REFRIGERANT DATA**

Condensing Unit Size (H.P.)	1/3+
Capacity (BTU/Hr)*	2560

#### **ELECTRICAL DATA**


Voltage (int'l)	115/60/1 (220/50/1)
Total Amps (int'l)	6.1 (4.7)
10 ft. Cord/Plug [attached] (int'l)	Yes (No)

#### **SHIPPING DATA**

385 (175 kg)
43 1/4 (1099 mm)
80 (2032 mm)
37 1/4 (946 mm)

\* Rating @ +25°F evaporator, 90°F ambient

Figures in parentheses reflect metric equivalents rounded to the nearest whole unit.





**Toll-Free: 800-523-7138** Phone: 215-244-1400 Fax: 215-244-9579

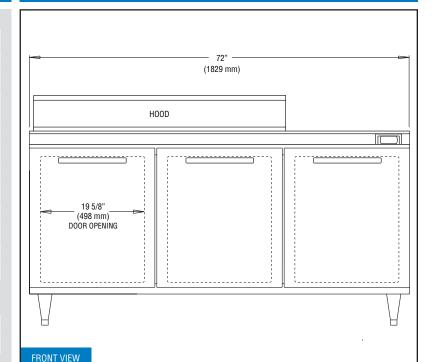
539 Dunksferry Road Bensalem, PA 19020 www.continentalrefrigerator.com

Due to our continued efforts in developing innovative products, specifications subject to change without notice.

© Copyright 2020. Continental Refrigerator. A Division of National Refrigeration & Air Conditioning Products, Inc.

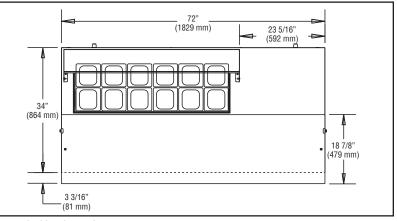






**Model Plan Views** 

#### 38 1/4" (972 mm) 34" 1" (864 mm) (25 mm) 10 11/16" (271 mm) 4 ۰ . . . 19 5/8" (498 mm) 43 1/4" 23 5/8" 14 7/8" 30 1/4" (1099 mm) (600 mm) (378 mm) (768 mm) DOOR A OPENING 10 1/4" (260 mm) 6" (152 mm) Н Δ 27 1/2" (699 mm) SIDE VIEW



PAN TOP CONFIGURATION