DESIGNER LINE SANDWICH UNIT



Model: D72N30M Natural Refrigerant R-290 Model

72" Mighty Top Sandwich Unit Refrigerator with Solid Door - 30 Pans

Stainless steel front, top and end panels and interior.



Options and Accessories

(upcharge and lead times may apply)		
Casters		
Rear-mounted cutting board		
Composite cutting board		
Flat insulated night cover		
Vision panel lid		
Modified pan openings		

Consult factory for other model configurations, options and accessories.

Droject Name	
Project Name:	
Model Specified:	
Location:	
Item No:	Quantity:
AIA #:	SIS #:

Standard Model Features

REFRIGERATION SYSTEM

Performance-rated refrigeration system
Natural, environmentally-safe, high-efficiency R-290 refrigerant ¹
Unique air flow distribution allows pan product to maintain 33° - 41°F
Automatic, hot gas condensate evaporator
Non-corrosive, plasticized fin evaporator coil
Easily serviceable, back mounted compressor
Expansion valve system

CABINET ARCHITECTURE

2" non-CFC polyurethane foam insulation
Smooth, polished chrome door handles
Spring loaded, self closing doors
Magnetic snap-in door gaskets
Heavy-duty, epoxy-coated steel shelves
8" deep, full length nylon cutting board
Insulated lids
Completely enclosed, vented and removable case back
6" adjustable stainless steel legs

MODEL FEATURES

(30) 1/6 size recessed pans, 4" deep
Removable interior tub below pans
Electronic controller w/digital display & hi-low alarm
Field rehingeable doors

¹ R-290 refrigerant meets all federal and state regulatory requirements.



Toll-Free: 800-523-7138 Phone: 215-244-1400 Fax: 215-244-9579

539 Dunksferry Road Bensalem, PA 19020 www.continentalrefrigerator.com

APPROVAL:

Model Specifications

DIMENSIONAL DATA Net Capacity (cu. ft.) 20.6 (583 cu l) 1/6 Size Pans (4" deep) 30 Width, Overall (in.) 72 (1829 mm) Depth, Overall (in.) (incl. bumpers) 35 (890 mm) Depth, Cutting Board (in.) 8 (203 mm) Height, Overall (in.) (incl. 6" legs) 43 1/4 (1099 mm) Shelf Area (sq. ft.) 10.2 (.9 sq m) No. of Shelves 3 No. of Doors 3 Interior Depth (in.) See Drawing 26 1/4 (667 mm) Interior Height (in.) Interior Width (in.) 68 (1727 mm)

REFRIGERANT DATA

Condensing Unit Size (H.P.)	1/3+
Capacity (BTU/Hr)*	2560

ELECTRICAL DATA


Voltage (int'l)	115/60/1 (220/50/1)
Total Amps (int'l)	6.1 (4.7)
10 ft. Cord/Plug [attached] (int'l)	Yes (No)

SHIPPING DATA

Weight (lbs.)	420 (191 kg)
Height - Crated (in.)	43 1/4 (1099 mm)
Width - Crated (in.)	80 (2032 mm)
Depth - Crated (in.)	37 1/4 (946 mm)

* Rating @ +25°F evaporator, 90°F ambient Figures in parentheses reflect metric equivalents rounded to the nearest

Figures in parentheses reflect metric equivalents rounded to the neare whole unit.





Toll-Free: 800-523-7138 Phone: 215-244-1400 Fax: 215-244-9579

539 Dunksferry Road Bensalem, PA 19020 www.continentalrefrigerator.com

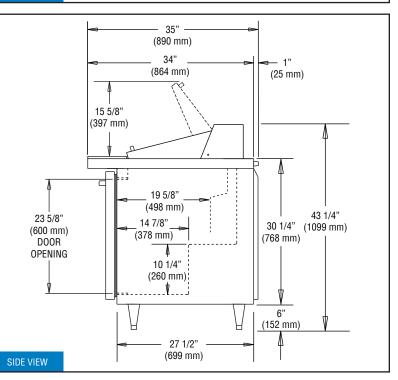
Due to our continued efforts in developing innovative products, specifications subject to change without notice.

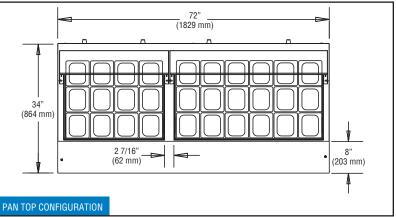




FRONT VIEW

Model Plan Views





© Copyright 2020. Continental Refrigerator. A Division of National Refrigeration & Air Conditioning Products, Inc. ות