# WORKTOP REFRIGERATOR

# Model: SW60N-D

Natural Refrigerant R-290 Model

# 60" Worktop Refrigerator with Drawers

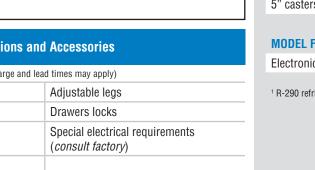
Stainless steel front, top and end panels, aluminum back and interior.



# **Options and Accessories**

(upcharge and lead times may apply)		
Stainless steel interior	Adjustable legs	
Stainless steel back	Drawers locks	
Overshelves (single or double)	Special electrical requirements (consult factory)	
Expansion valve system		

Consult factory for other model configurations, options and accessories.



Model Specifi	ed:	
Location:		
Item No:	Quantity:	
AIA #:	SIS #:	
	Standard Model Features	

### **REFRIGERATION SYSTEM**

**Project Name:** 

Performance-rated refrigeration system
Natural, environmentally-safe, high-efficiency R-290 refrigerant <sup>1</sup>
Automatic, hot gas condensate evaporator
Non-corrosive, plasticized fin evaporator coil
Easily serviceable, back mounted compressor

# **CABINET ARCHITECTURE**

2" non-CFC polyurethane foam insulation
Smooth, polished chrome drawer handles
Stainless steel roll-out drawers
Magnetic snap-in drawer gaskets
Completely enclosed, vented and removable case back
5" casters

# **MODEL FEATURES**

Electronic controller w/digital display & hi-low alarm

<sup>1</sup> R-290 refrigerant meets all federal and state regulatory requirements.



Toll-Free: 800-523-7138 Phone: 215-244-1400 Fax: 215-244-9579

539 Dunksferry Road Bensalem, PA 19020 www.continentalrefrigerator.com

**APPROVAL:** 

### **Model Specifications**

#### **DIMENSIONAL DATA** 17.0 (481 cu l) Net Capacity (cu. ft.) Width, Overall (in.) 60 (1524 mm) Depth, Overall (in.) 32 3/16 (818 mm) (incl. handles & bumpers) Height, Overall (in.) (incl. 5" casters) 35 1/4 (895 mm) No. of Drawers (two tier) 4

### **REFRIGERANT DATA**

Condensing Unit Size (H.P.)	1/5	
Capacity (BTU/Hr)*	1625	
* Rating @ +25°F evaporator, 90°F ambient		

#### **ELECTRICAL DATA**

Voltage (int'l)	115/60/1 (220/50/1)
Total Amps (int'l)	2.46 (1.85)
10 ft. Cord/Plug [attached] (int'l)	Yes (No)

#### **SHIPPING DATA**

Weight (lbs.)	284 (129 kg)
Height - Crated (in.)	43 1/4 (1099 mm)
Width - Crated (in.)	68 (1727 mm)
Depth - Crated (in.)	37 1/4 (946 mm)

#### **DRAWER PAN CONFIGURATIONS**

#### Two Tier: (1) 12 x 20 x 6 pan per drawer

Figures in parentheses reflect metric equivalents rounded to the nearest whole unit.





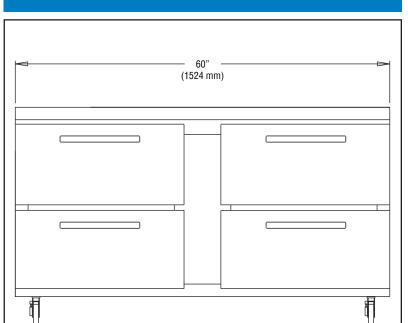
Toll-Free: 800-523-7138 Phone: 215-244-1400 Fax: 215-244-9579

539 Dunksferry Road Bensalem, PA 19020 www.continentalrefrigerator.com

Due to our continued efforts in developing innovative products, specifications subject to change without notice.

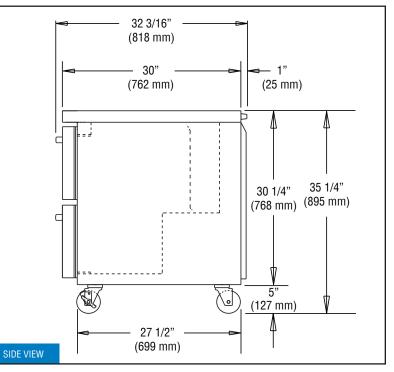






**Model Plan Views** 





IMPORTANT NOTE: If the cabinet is located directly against a wall, a minimum clearance of 3" is required on sides, front and rear.