CBSP Gas Stock Pot Range

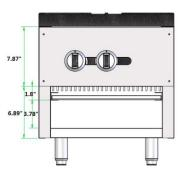


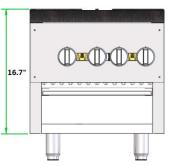
Model: CBSP-1

- ☐ SP-1 Gas single stock pot range
- ☐ SP-2 Gas double stock pot range

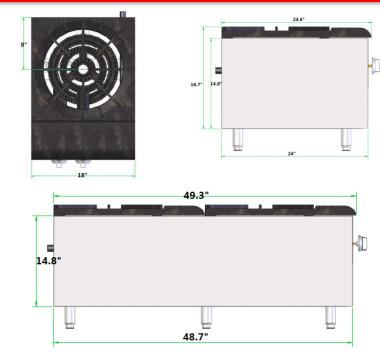
STANDARD FEATURES

- ➤ Stainless steel front and sides
- Cast iron 2-ring burner (55,000 BTU/hr each)
- ➤ 18" x24.6"(46x62.5cm) cast iron grate
- ➤ Standby S/S pilot for easy start
- ➤ Adjustable heavy duty legs
- ➤ Fiberglass nylon knobs
- ➤ Crumb tray
- Durable brass valve for individual control
- ➤ Easy access pilot valve adjustment screws
- ➤ Easy gas conversion in field
- ≥3/4" NPT rear gas connection
- ➤ Shipped with gas regulator
- ➤One year limited parts and labor warranty









Model	Description	BTU/HR (Natural gas)	BTU/HR (Propane)	Packing Size(IN)	N/W (LB)	G/W (LB)
SP-1	Gas stock pot	110,000	85,000	24x30.3x20	71	95
SP-2	Gas stock pot	220,000	170,000	24x57x20	196	275

JMC Furniture Spartan/Bison Refrigeration P: 855-525-5505

F: 863-816-5883



