

CR85A 02/05/20 Item # 13491

WxDxH 85" x 32.25" x 26"* *to work surface with 4" casters















Dimensions / Capacity

| Interior Storage Capacity (CF) |
|----------------------------------------------------|
| Interior Storage Capacity (CF) (AHAM) |
| Overall Width x Depth (including 1" bumper) |
| Overall Height (including 4" casters) |
| Height To Work Surface (including 4" casters) |
| Depth with Drawer Fully Open (including 1" bumper) |
| Drawer Opening Width |
| Pan Capacity (12" x 20") per drawer |
| Maximum Pan Depth |
| Maximum Load Capacity |
| Crated Shipping Weight |
| Crated Length x Width x Height |
| Electrical / Refrigeration Voltage |
| HACR Breaker |
| Electrical Connection (NEMA) |
| Voltage Range |
| |

Options

| □ HS-4007 - | Drawer | divider | bars |
|-------------|--------|-----------|------|
| ☐ HS-5180 - | Conden | ser Filte | er |

Energy Consumption (kWh/day) @NSF

Approx. Nominal Compres. BTU/HR (HP)

Heat Rejection (BTU/Hr.) @NSF

Refrigerant / Charge Amount (OZ)

Ambient Temp. Range **Control Setpoint Range**

Amperage

Two-Section CR85A

| 21.10 ft ³ | |
|-------------------------------------------|------|
| 18.95 ft ³ | |
| 85" x 33.25" | |
| 27" | |
| 26" | |
| 55.75" | |
| 23.75" | |
| 10 total / 3 each on left and 2 each on r | ight |
| 6" | |
| 1200 lbs. | |
| 567 lbs. | |
| 87.25" x 34.5" x 30.5" | |
| | |

| Two-Section CR85A |
|-------------------|
| 115/60/1 |
| 15.0 Amps |
| 5-15P 🕦 |
| 104-126 |
| 45° to 100°F |
| 32° to 52°F |
| 3.0 |
| 2.9 |
| 415 |
| 1354(1/5HP) |
| R290(4.2 oz) |

Warranty

3 Year - parts and Labor on entire machine. 5 Year - Parts on Compressor Valid in United States, Canada, Puerto Rico and U.S. Territories. Contact factory for warranty in other countries.

| Item #: | | | |
|------------|--|--|--|
| Project: _ | | | |
| Qty: | | | |
| AIA#: | | | |
| | | | |

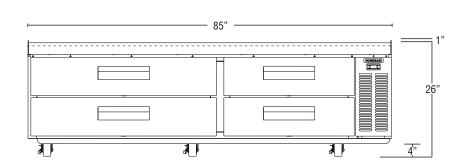
Features

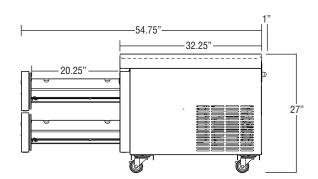
- Heavy duty 16 gauge stainless steel top with marine edge (front/rear), drip edge (sides)
- Ceramic heat shield integral to top protects food from high heat
- 1500 pound capacity provides sturdy base for cooking equipment
- · Environmentally friendly R290 hydrocarbon refrigerant
- Stainless steel exterior front, sides and top
- Stainless steel interior sides and back with stainless steel interior floor
- Solid state digital controller with temperature alarms and LED display (Fahrenheit or Celsius)
- Cabinet and drawers are insulated with 2" CFC free foamed in place polyurethane
- Stainless steel exterior drawer with stainless steel interior
- Drawer module frames, acetal rollers, and drawer stops are formed of heavy duty stainless steel all welded construction and securely fastened in the cabinet
- Drawers will accommodate (3) 12" x 20" x 6" deep pans in left drawers and (2) 12" x 20" x 6" deep pans in right drawers (pans by others)
- Drawers are equipped with finger cut-outs for easy removal of pans
- · Extruded aluminum flush mount drawer handles
- Magnetic drawer gasket is easily removable for cleaning
- Removable stainless steel end panel for access to refrigeration system
- E-coated evaporator coil
- Energy efficient automatic hot gas condensate evaporator
- Standard with (6) 4" casters all with brakes
- 10 ft. cord and plug

Hoshizaki reserves the right to change specifications without notice.

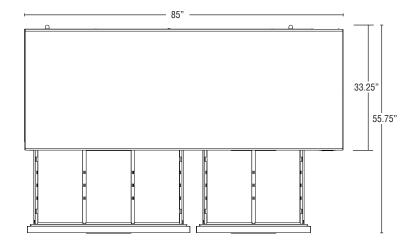


FRONT VIEW SIDE VIEW





PLAN VIEW



CLEARANCES

- Top: A minimum of 4" (11cm) clearance is required between the bottom of the cooking equipment heating element and the appliance top. Temperature at the appliance top must not exceed 180°F (82°C).
- · Sides: 1" (25mm) clearance
- Rear: The factory installed rear bumpers must be in place to ensure proper rear clearance.



16 gauge stainless steel top with built in heat shield and 1" drip edge

Cabinet Construction

The exterior cabinet front, sides, and top are constructed of high quality stainless steel. The exterior back and bottom are constructed of coated steel. The cabinet interior walls and ceiling are stainless steel. The floor is constructed of heavy gauge stainless steel with coved corner construction. Heavy duty ABS thermal breaks are used to reduce heat transfer in the frames. Cabinet walls and drawers are insulated with 2" of environmentally friendly CFC free, foamed in place polyurethane. 4" heavy duty platform casters (all with brakes) are standard and installed at the factory.

Drawer Construction

Drawer fronts are constructed of high grade stainless steel with stainless steel interior and are insulated with CFC free, foamed in place polyurethane. Each drawer accommodates (3) 12" X 20" X 6" deep pans in Left drawers and (2) 12" X 20" X 6" deep pans in Right drawers (pans by others). (Drawers will also accept 1/2, 1/3" and 1/6th size pans with optional adapter bars). Drawer module frames are formed of heavy duty stainless steel all welded construction and securely fastened in the cabinet. The drawer slides are constructed of heavy duty stainless steel with durable acetal rollers with stainless steel ball bearings to prevent metal to metal contact. The drawer slides have been life tested (fully loaded) three hundred thousand cycles without showing significant wear. The flush mount handles are constructed of extruded aluminum. Snap-in magnetic drawer gaskets are durable and easily removed for cleaning.

Refrigeration System

Solid state digital controller with temperature alarms maintains optimum cabinet temperature. A LED display shows the cabinet temperature and is adjustable to Fahrenheit or Celsius. The CR85A has a front breathing refrigeration system. The high efficiency refrigeration system is standard with an E-coated evaporator for extended life. Condensate removal is accomplished with an energy efficient hot gas condensate evaporator system. A capillary tube controls the flow of environmentally friendly R290 refrigerant through the evaporator. Refrigeration system utilizes an automatic, time-initiated, heated defrost to eliminate any ice on the evaporator coil. 115 volt units are equipped with a ten foot cord and plug (20.0 amps or less).