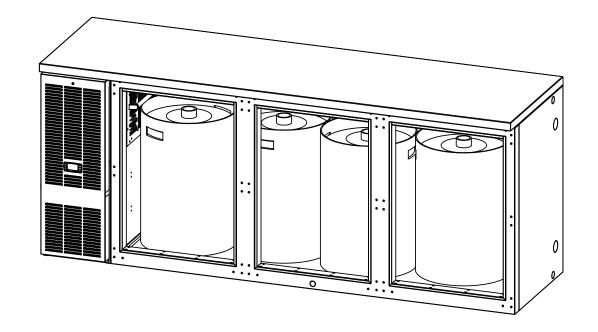
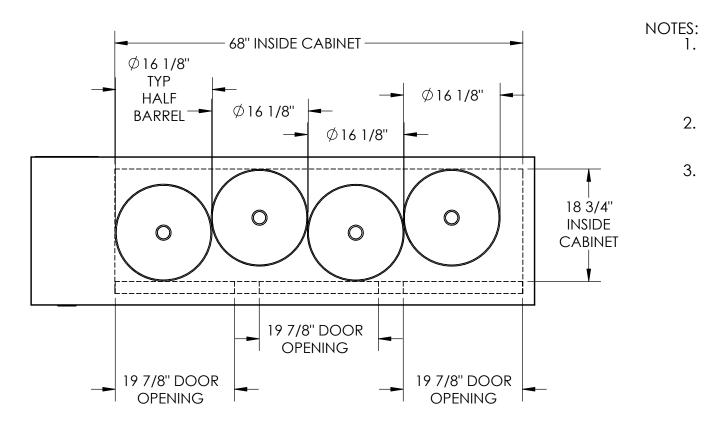
KEG CAPACITY OF STANDARD 3 DOOR CABINETS (4 HALF BARRELS)







PERLICK CORPORATION MILWAUKEE, WI 53223 PROPERTY OF THE PERLICK CORP. NOT TO BE COPIED OR USED DETRIMENTAL TO OUR INTERESTS

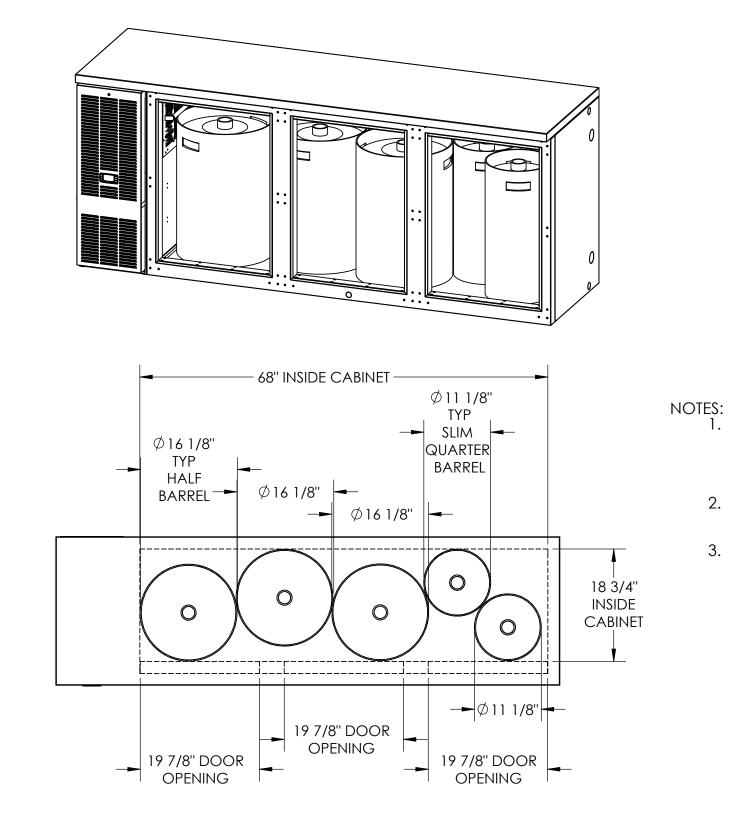
J:\Dwg\95000\95144.slddrw

KEG CAPACITY DIAGRAM IS SHOWN FOR MAXIMUM CABINET SPACE ONLY. CUSTOMER TO DETERMINE OPTIMUM PLACEMENT OF DIFFERENT KEG SIZES.

2. KEG TO KEG SPACING & KEG TO WALL SPACING IS SHOWN AT 1/16".

1:16
Z_ DATE: 5/22/13
05444
95144
Sheet 1 of 9

KEG CAPACITY OF STANDARD 3 DOOR CABINETS (3 HALF BARRELS, 2 SLIM QUARTER BARRELS)





PERLICK CORPORATION MILWAUKEE, WI 53223 PROPERTY OF THE PERLICK CORP. NOT TO BE COPIED OR USED DETRIMENTAL TO OUR INTERESTS

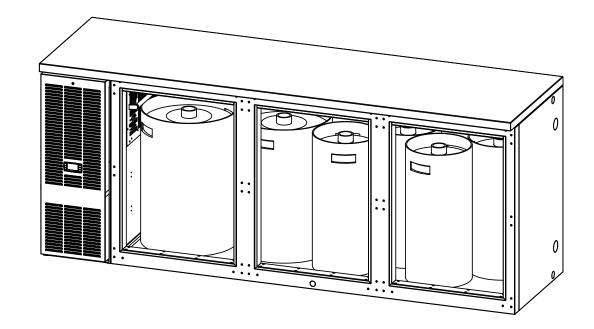
J:\Dwg\95000\95144.slddrw

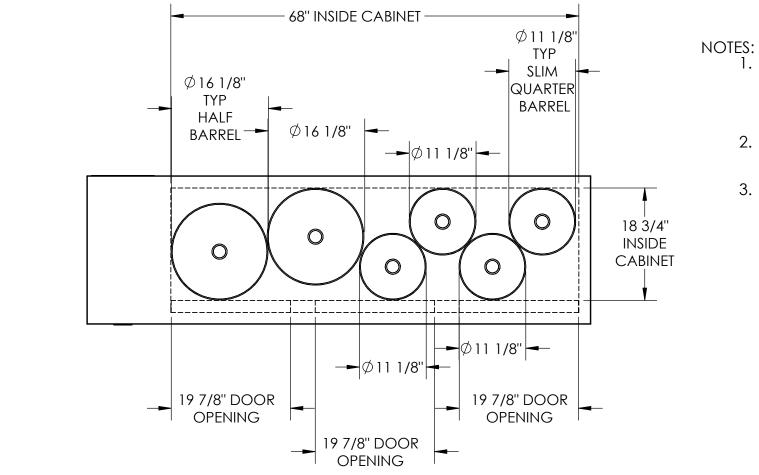
KEG CAPACITY DIAGRAM IS SHOWN FOR MAXIMUM CABINET SPACE ONLY. CUSTOMER TO DETERMINE OPTIMUM PLACEMENT OF DIFFERENT KEG SIZES.

2. KEG TO KEG SPACING & KEG TO WALL SPACING IS SHOWN AT 1/16".

	SCALE: 1:16
	DR.: DATE:
	05444
PRINTED	95144
5/30/2013	SHEET 2 OF 9

KEG CAPACITY OF STANDARD 3 DOOR CABINETS (2 HALF BARRELS, 4 SLIM QUARTER BARRELS)







PERLICK CORPORATION MILWAUKEE, WI 53223 PROPERTY OF THE PERLICK CORP. NOT TO BE COPIED OR USED DETRIMENTAL TO OUR INTERESTS

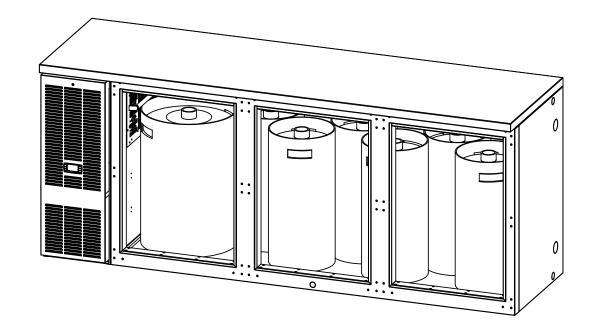
J:\Dwg\95000\95144.slddrw

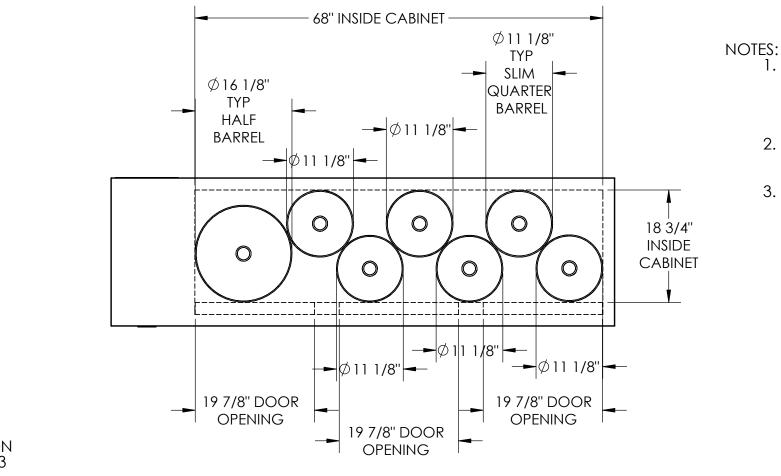
KEG CAPACITY DIAGRAM IS SHOWN FOR MAXIMUM CABINET SPACE ONLY. CUSTOMER TO DETERMINE OPTIMUM PLACEMENT OF DIFFERENT KEG SIZES.

2. KEG TO KEG SPACING & KEG TO WALL SPACING IS SHOWN AT 1/16".

	SCALE: 1:16
	DR.: DATE: 5/22/13
	05444
PRINTED	95144
5/30/2013	SHEET 3 OF 9

KEG CAPACITY OF STANDARD 3 DOOR CABINETS (1 HALF BARREL, 6 SLIM QUARTER BARRELS)





PERLICK CORPORATION MILWAUKEE, WI 53223

PROPERTY OF THE PERLICK CORP. NOT TO BE COPIED OR USED DETRIMENTAL TO OUR INTERESTS

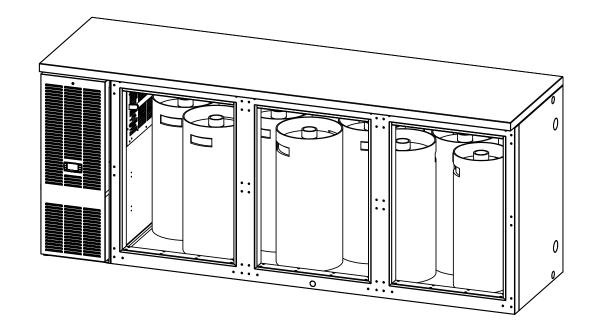
J:\Dwg\95000\95144.slddrw

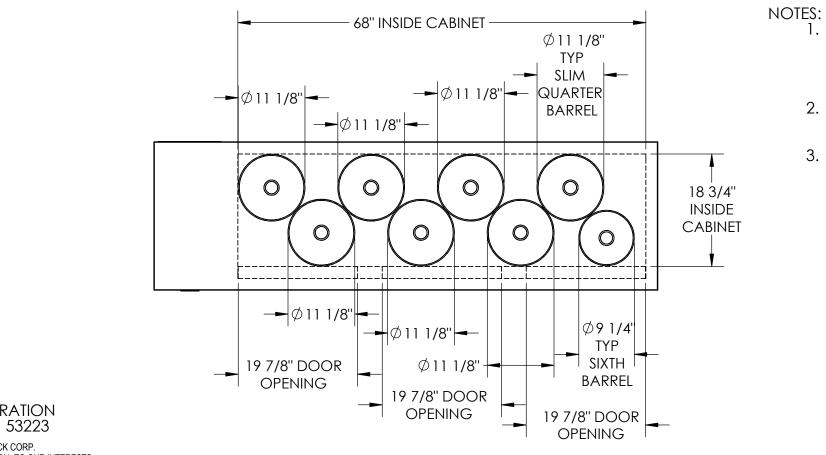
KEG CAPACITY DIAGRAM IS SHOWN FOR MAXIMUM CABINET SPACE ONLY. CUSTOMER TO DETERMINE OPTIMUM PLACEMENT OF DIFFERENT KEG SIZES.

2. KEG TO KEG SPACING & KEG TO WALL SPACING IS SHOWN AT 1/16".

	SCALE: 1:16
	dr.: date:
	05444
PRINTED	95144
5/30/2013	SHEET 4 OF 9

KEG CAPACITY OF STANDARD 3 DOOR CABINETS (7 SLIM QUARTER BARRELS, 1 SIXTH BARREL)





PERLICK CORPORATION MILWAUKEE, WI 53223

PROPERTY OF THE PERLICK CORP. NOT TO BE COPIED OR USED DETRIMENTAL TO OUR INTERESTS

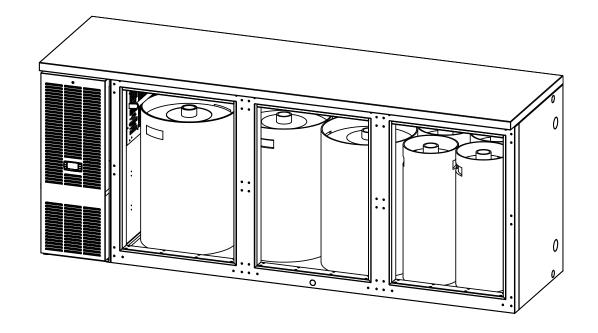
J:\Dwg\95000\95144.slddrw

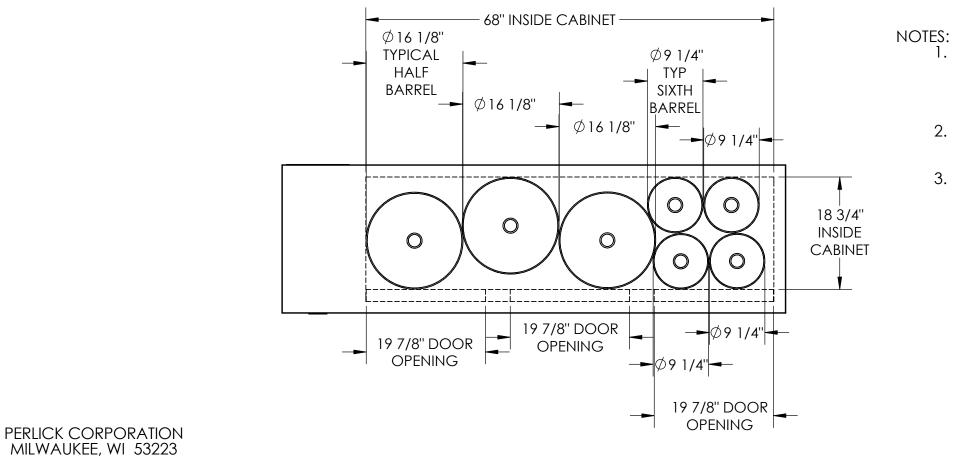
KEG CAPACITY DIAGRAM IS SHOWN FOR MAXIMUM CABINET SPACE ONLY. CUSTOMER TO DETERMINE OPTIMUM PLACEMENT OF DIFFERENT KEG SIZES.

2. KEG TO KEG SPACING & KEG TO WALL SPACING IS SHOWN AT 1/16".

	SCALE: 1:16
	DR.: DATE:
	05444
PRINTED	95144
5/30/2013	SHEET 5 OF 9

KEG CAPACITY OF STANDARD 3 DOOR CABINETS (3 HALF BARRELS, 4 SIXTH BARREL)





PROPERTY OF THE PERLICK CORP. NOT TO BE COPIED OR USED DETRIMENTAL TO OUR INTERESTS

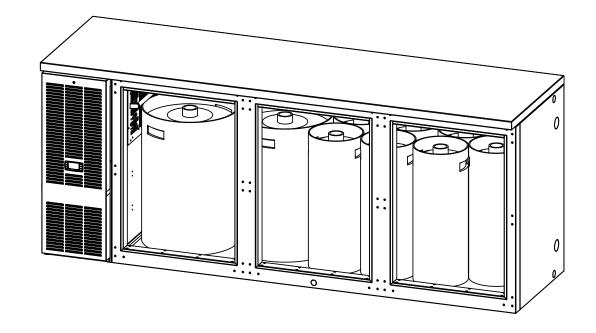
J:\Dwg\95000\95144.slddrw

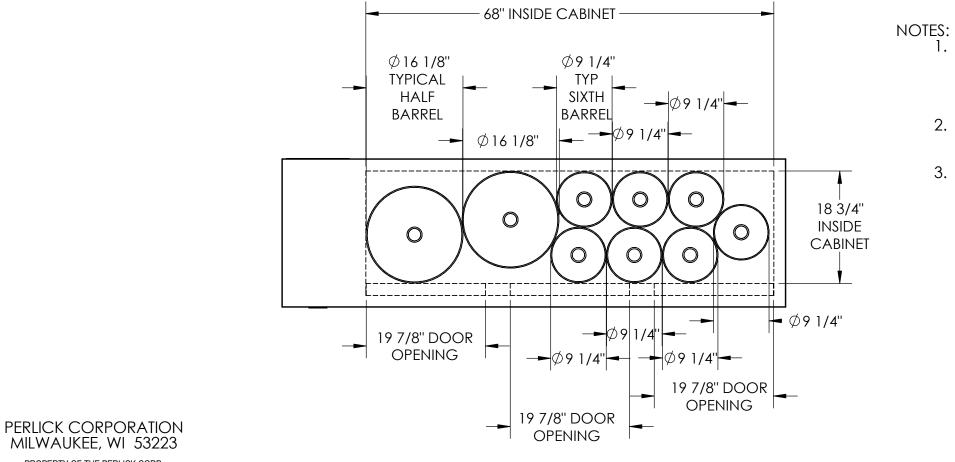
KEG CAPACITY DIAGRAM IS SHOWN FOR MAXIMUM CABINET SPACE ONLY. CUSTOMER TO DETERMINE OPTIMUM PLACEMENT OF DIFFERENT KEG SIZES.

2. KEG TO KEG SPACING & KEG TO WALL SPACING IS SHOWN AT 1/16".

	SCALE: 1:16
	DR.: DATE:
	05444
PRINTED	95144
5/30/2013	SHEET 6 OF 9

KEG CAPACITY OF STANDARD 3 DOOR CABINETS (2 HALF BARRELS, 7 SIXTH BARREL)





PROPERTY OF THE PERLICK CORP. NOT TO BE COPIED OR USED DETRIMENTAL TO OUR INTERESTS

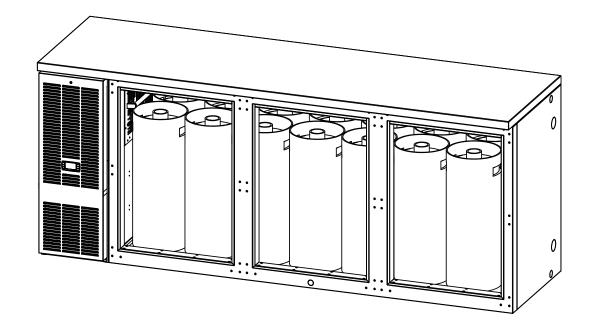
J:\Dwg\95000\95144.slddrw

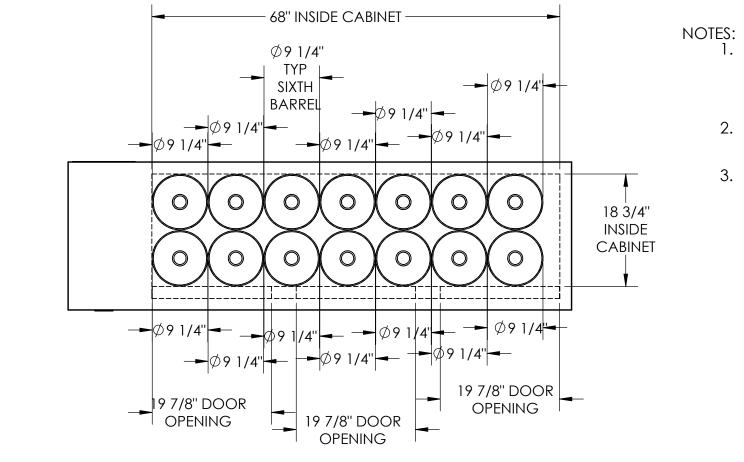
KEG CAPACITY DIAGRAM IS SHOWN FOR MAXIMUM CABINET SPACE ONLY. CUSTOMER TO DETERMINE OPTIMUM PLACEMENT OF DIFFERENT KEG SIZES.

2. KEG TO KEG SPACING & KEG TO WALL SPACING IS SHOWN AT 1/16".

	SCALE: 1:16
	DR.: DATE:
	95144
PRINTED	95144
5/30/2013	SHEET 7 OF 9

KEG CAPACITY OF STANDARD 3 DOOR CABINETS (14 SIXTH BARRELS)





PERLICK CORPORATION MILWAUKEE, WI 53223

PROPERTY OF THE PERLICK CORP. NOT TO BE COPIED OR USED DETRIMENTAL TO OUR INTERESTS

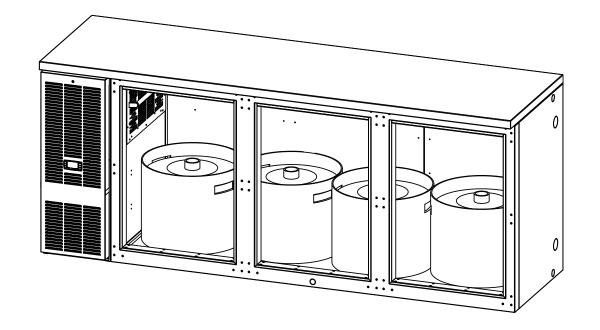
J:\Dwg\95000\95144.slddrw

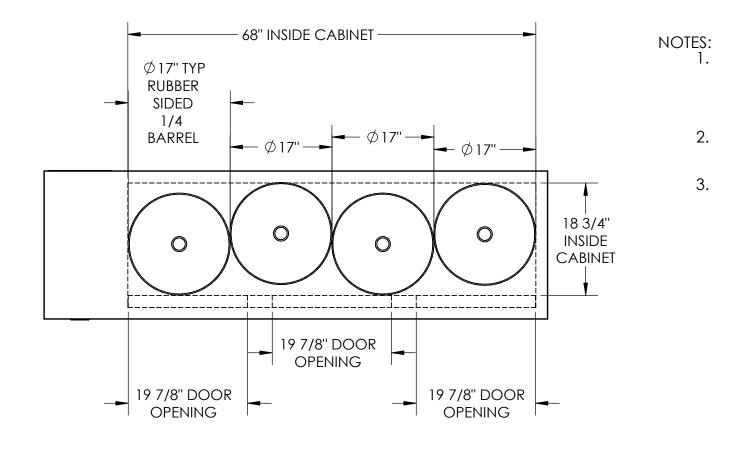
KEG CAPACITY DIAGRAM IS SHOWN FOR MAXIMUM CABINET SPACE ONLY. CUSTOMER TO DETERMINE OPTIMUM PLACEMENT OF DIFFERENT KEG SIZES.

KEG TO KEG SPACING & KEG TO WALL SPACING IS SHOWN AT 1/16".

	SCALE: 1:16
	DR.: TJZ DATE: 5/22/13
	05444
PRINTED	95144
5/30/2013	SHEET 8 OF 9

KEG CAPACITY OF STANDARD 3 DOOR CABINETS (4 SPECIAL RUBBER SIDED QUARTER BARRELS 17" DIA PONY)







PERLICK CORPORATION MILWAUKEE, WI 53223 PROPERTY OF THE PERLICK CORP. NOT TO BE COPIED OR USED DETRIMENTAL TO OUR INTERESTS

J:\Dwg\95000\95144.slddrw

KEG CAPACITY DIAGRAM IS SHOWN FOR MAXIMUM CABINET SPACE ONLY. CUSTOMER TO DETERMINE OPTIMUM PLACEMENT OF DIFFERENT KEG SIZES.

2. KEG TO KEG SPACING IS AND KEG TO WALL SPACING IS 1/16".

	SCALE: 1:16
	DR.: DATE:
	05111
PRINTED	95144
5/30/2013	SHEET 9 OF 9