

**CLPT-7220** Compact Sandwich Prep Table Self-Contained Solid Doors





This unit is listed to the applicable UL, CSA and NSF Standards by an approved NRTL. Consult the factory or unit's data plate for approval information.

| Project |          |                       |
|---------|----------|-----------------------|
| AIA #   | SIS #    |                       |
| Item #  | Quantity | C.S.I. Section 114000 |

# **STANDARD PRODUCT FEATURES**

- High Quality Stainless Steel Construction
- Anodized Aluminum Interior
- LED Display Control for Accuracy and Easy Monitoring
- Stay Open Door Feature at 105°
- Capillary Tube Metering Device
- 12" Deep, 3/4" Thick, Full Length Removable Cutting Board
- NSF Approved White Polyethylene Board
- Maintains Cabinet Temperature of 32°F to 41°F
- NSF Rated for Use with 6" Deep Pans
- Top Cut-Out Accommodates 1/6 Size Pans (4" deep plastic pans provided)
- Two (2) Adjustable, Heavy Duty Epoxy Coated Shelves Per Section
- Field Reversible Door(s)
- Set of Six (6) 4" High Casters with Locks Standard on Front Casters
- Gasket-Protecting Retainer
- Self-Contained Rear-Mounted Refrigeration System
- High-Density, Non-CFC Foamed in Place Polyurethane Insulation
- 3 Year Parts & Labor Warranty, Additional 2 Years on Compressor Parts

# ACCESSORIES & OPTIONS (Available at Extra Cost)

- + Additional Epoxy Coated Shelves on Pilasters
- + Set of Six (6) 6" High Legs
- + Set of Six (6) 6" High Casters
- + Set of Six (6) 2-3/4" High Casters

## **AVAILABLE CONFIGURATIONS**

| MODELS           | HINGING                        |  |  |  |
|------------------|--------------------------------|--|--|--|
| CLPT-7220-SD-LRR | Solid Doors, Left/Right/Right  |  |  |  |
| CLPT-7220-SD-LLL | Solid Doors, Left/Left/Left    |  |  |  |
| CLPT-7220-SD-RRR | Solid Doors, Right/Right/Right |  |  |  |

| Model     | Doors | Shelves | Pans<br>(1/6) | Dimensions<br>L x D x H (in.) | Voltage  | Amps | NEMA    | Cu. Ft. |
|-----------|-------|---------|---------------|-------------------------------|----------|------|---------|---------|
| CLPT-7220 | 3     | 6       | 20            | 72.5 x 32.75 x 40*            | 115/60/1 | 5.0  | 5 - 15P | N/A     |

\*Note: 40 in. height without casters

Approved by\_

Date\_\_\_\_

Date\_\_\_

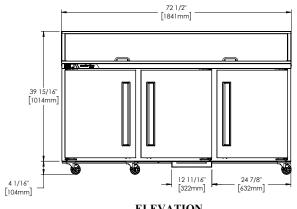
Approved by

Compact Sandwich Prep Tabl

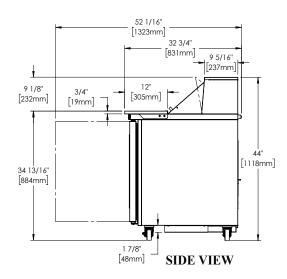


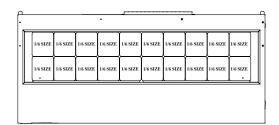
### MODEL - CLPT-7220

Solid Door Models



ELEVATION





PAN LAYOUT

## SPECIFICATIONS

#### CONSTRUCTION, HARDWARE, INSULATION

Cabinet exterior front, sides, and door(s) are constructed of stainless steel. Cabinet interior is constructed of anodized aluminum. 1/6 size plastic pans and a set of six (6) 4" high casters are included. Doors are equipped with a gasket protecting retainer. Both the cabinet and door(s) are insulated with an average of 2-3/8" thick high density, non-CFC, foamed in place polyurethane insulation.

#### **REFRIGERATION SYSTEM**

A rear mounted, self-contained, balanced refrigeration system using environmentally friendly, non-flammable R-450A refrigerant is provided. It features an easy to clean rear facing condenser, capillary tube metering device, and an air-cooled hermetic compressor. A 9' cord and plug is provided. Standard operating temperature is 32°F to 41°F.

Energy efficient refrigeration system maintains safe product temperatures. Condenser is located in back of unit for easy maintenance and zero clearance.

#### CONTROLLER

The easy to use electronic digital control is supplied standard. It includes a 3-Digit LED display, and a Fahrenheit or Celsius temperature scale display capability.

#### INTERIOR

Standard interior arrangements include two (2) epoxy coated wire shelves per section, mounted on pilasters. Recommended load limit per shelf should not exceed 150 lbs.

#### WARRANTY

Both a 3 Year Parts & Labor Warranty and additional 2 Years on Compressor Parts Warranty are supplied standard.

| MODELS                     | CLPT-7220      |  |  |  |
|----------------------------|----------------|--|--|--|
| ELECTRICAL DATA            |                |  |  |  |
| Voltage                    | 115/60/1       |  |  |  |
| Full Load Amperes          | 5.0            |  |  |  |
| REFRIGERATION DATA         |                |  |  |  |
| Refrigerant                | R-450A         |  |  |  |
| Refrigerant Charge oz.     | 11.0 (312 gr)  |  |  |  |
| BTU/HR <sup>1</sup>   H.P. | 2134   1/4     |  |  |  |
| SHIPPING DATA              |                |  |  |  |
| Depth Crated in.           | 35 (88.9 cm)   |  |  |  |
| Height Crated in.          | 49 (124.5 cm)  |  |  |  |
| Length Crated in.          | 77 (195.6 cm)  |  |  |  |
| Volume Crated cu. ft.      | 76.4 (2164 l)  |  |  |  |
| Net Weight lbs.            | 367 (166.6 kg) |  |  |  |
| Gross Weight lbs.          | 408 (185.1 kg) |  |  |  |

NOTES

1. BTU/HR based on a 90°F ambient and 20°F evaporator

Equipped with one NEMA 5-15P Plug

CAD and/or Revit Files Available

As continued product improvement is a policy of Traulsen, specifications are subject to change without notice.